# Sampling & Sample Size Estimation

Moazzam Ali MBBS, PhD, MPH

Department of Reproductive Health and Research

World Health Organization Geneva, Switzerland

Training course in research methodology, research protocol development and scientific writing GFMER, 2023

#### Topics to be covered

- History of sampling
- Why sampling
- Sampling concepts and terminologies
- Types of sampling and factors affecting choice of sampling design
- Advantages of sampling

#### History of Sampling (Contd)

- Dates back to 1920 and started by Literary Digest, a news magazine published in the U.S. between 1890 and 1938.
- Digest successfully predicted the presidential elections in 1920, 1924,1928, 1932 but;
- Failed in 1936...
- The <u>Literary Digest</u> poll in 1936 used a sample of 10 million, drawn from government lists of automobile and telephone owners. <u>Predicted Alf Landon would beat Franklin Roosevelt by a wide margin</u>. But instead Roosevelt won by a landslide. The reason was that the sampling frame did not match the population. Only the rich owned automobiles and telephones, and they were the ones who favored Landon.

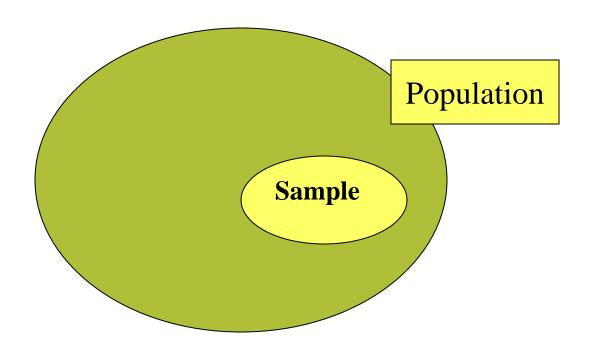
#### What is sampling

- A sample is some part of a larger body specially selected to represent the whole
- Sampling is then is taking any portion of a population or universe as representative of that population or universe
- Sampling is the process by which this part is chosen

#### Reasons for Drawing a Sample

- Less time consuming than a census
- Less costly to administer than a census
- Less cumbersome and more practical to administer than a census of the targeted population

#### Population and sample



#### Key Definitions

- A population (universe) is the collection of things under consideration
- A sample is a portion of the population selected for analysis
- A parameter is a summary measure computed to describe a characteristic of the population
- A statistic is a summary measure computed to describe a characteristic of the sample

#### A Census

- A survey in which information is gathered about all members of a population
- Gallup poll is able to develop representative samples of any adult population with interviews of approximately 1500 respondents
- That sample size allows them to be 95% confident that the results they obtain are accurate within + or 3% points

#### Sampling concepts and terminologies

- Population/Target population
- Sampling unit
- Sampling frame

#### Population/Target Population

- Target Population is the collection of all individuals, families, groups organizations or events that we are interested in finding out about.
- Is the population to which the researcher would like to generalize the results. For example, all adults population of Myanmar aged 65 or older

#### Sampling unit/Element/ Unit of analysis

- Sampling unit is the unit about which information is collected.
- Unit of analysis is the unit that provides the basis of analysis.
- Each member of a population is an element.
   (e.g. a child under 5)
- Sometimes it is household, e.g. any injury in the household in the last three months.

#### Sampling Frame

 The actual list of sampling units from which the sample, or some stage of the sample, is collected

It is simply a list of the study population

#### Sample Design

 A set of rules or procedures that specify how a sample is to be selected

This can either be probability or nonprobability

Sample size: The number of elements in the obtained sample

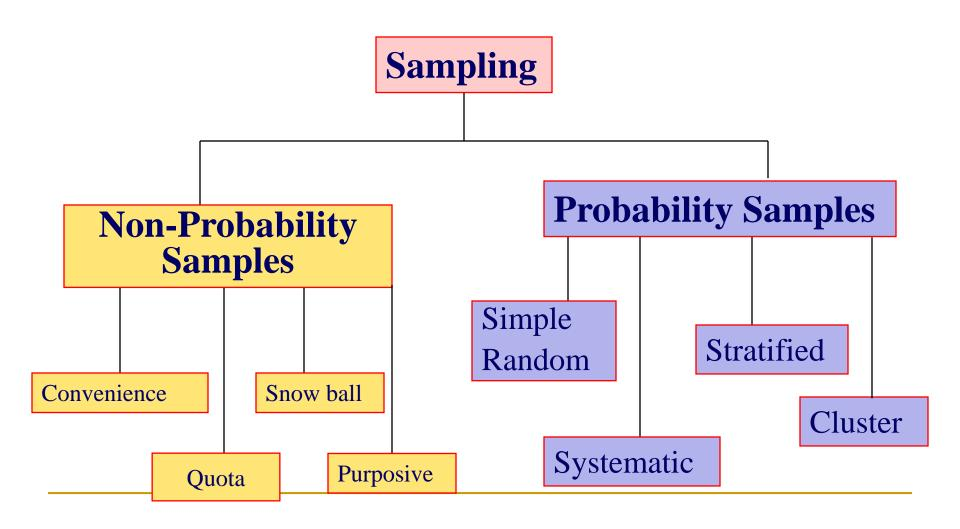
### Types of sampling

### Types of sampling

There are two types of sampling techniques:

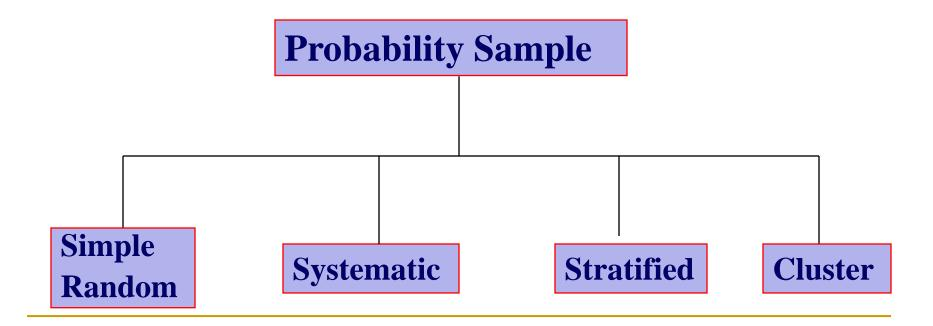
- Probability sampling (or Random)
- Non- Probability sampling (or non-Random)

#### Types of Sampling Methods



#### Probability Sampling

 This is one in which each person in the population has a chance/probability of being selected



#### Types of Probability Sampling

- Simple random
- Systematic sampling
- Stratified random
- Cluster sampling
- Multi-stage sampling

#### Simple Random Samples

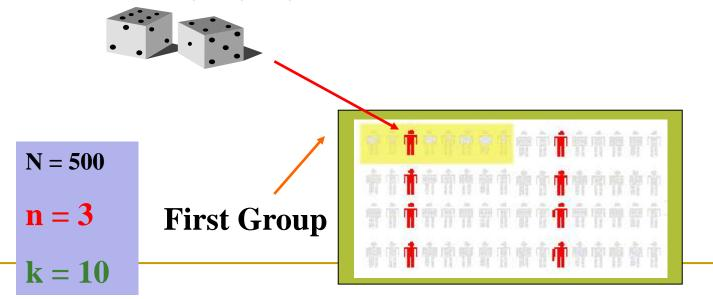
- Every individual or item from the frame has an equal chance of being selected
- Selection may be with replacement or, without replacement
- Samples obtained from table of random numbers or computer random number generators
- Random samples are unbiased and, on average, representative of the population

#### Systematic sample

- This method is referred to as a systematic sample with a random start.
- This is done by picking every 5<sup>th</sup> or 10<sup>th</sup> unit at regular intervals.
- For example, to carry out a filarial survey in a town, we take 10% sample. If the total population of the town is about 5000. The sample comes to 500.

#### Systematic Samples

- Randomly select one individual from the 1<sup>st</sup> group
- Select every k-th individual thereafter
- We number the houses first. Then a number is taken at random; say 3. Than every 10<sup>th</sup> number is selected from that point onward like 3, 13, 23, 33 etc.

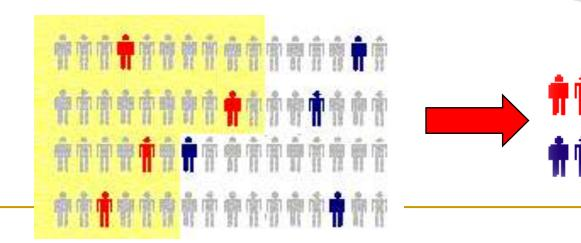


#### Stratified Random sample

- This involves dividing the population into distinct subgroups according to some important characteristics, such as age, or socioeconomic status, religion and selecting a random number from each subgroup. (e.g. African voodoo healers)
- Especially important when one group is so small (say, 3% of the population) that a random sample might miss them entirely.
- Population divided into two or more groups according to some common characteristic
- Simple random sample selected from each group
- The two or more samples are combined into one

#### Stratified Samples

- Procedure: Divide the population into strata (mutually exclusive classes), such as men and women. Then randomly sample within strata.
- Suppose a population is 30% male and 70% female. To get a sample of 100 people, we randomly choose males (from the population of all males) and, separately, choose females. Our sample is then guaranteed to have exactly the correct proportion of sexes.




#### Cluster sample

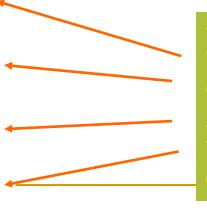
- A sampling method in which each unit selected is a group of persons (all persons in a city block, a family, etc.) rather than an individual.
- Used when (a) sampling frame not available or too expensive, and (b) cost of reaching an individual element is too high
  - E.g., there is no list of automobile mechanics in the Myanmar. Even if you could construct it, it would cost too much money to reach randomly selected mechanics across the entire Myanmar: would have to have unbelievable travel budget
- In cluster sampling, first define large clusters of people. Fairly similar to other clusters. For example, cities make good clusters.
- Once you've chosen the cities, might be able to get a reasonably accurate list of all the mechanics in each of those cities. Is also much less expensive to fly to just 10 cities instead of 200 cities.
- Cluster sampling is less expensive than other methods, but less accurate.

#### Cluster Samples

- Population divided into several "clusters," each representative of the population
- Simple random sample selected from each
- The samples are combined into one







Population divided into 4 clusters.

#### Non- Probability Sampling / (Non-Random)

This is where the probability of inclusion in the sample is unknown.

- Convenience sampling
- Purposive sampling
- Quota sampling
- Snow ball sampling

#### Convenience Sample

- Man-in-the-street surveys and a survey of blood pressure among volunteers who drop in at an examination booth in public places are in the category.
- It is improper to generalize from the results of a survey based upon such a sample for there is no known way of knowing what sorts of biases may have been operating.

#### Convenience sample

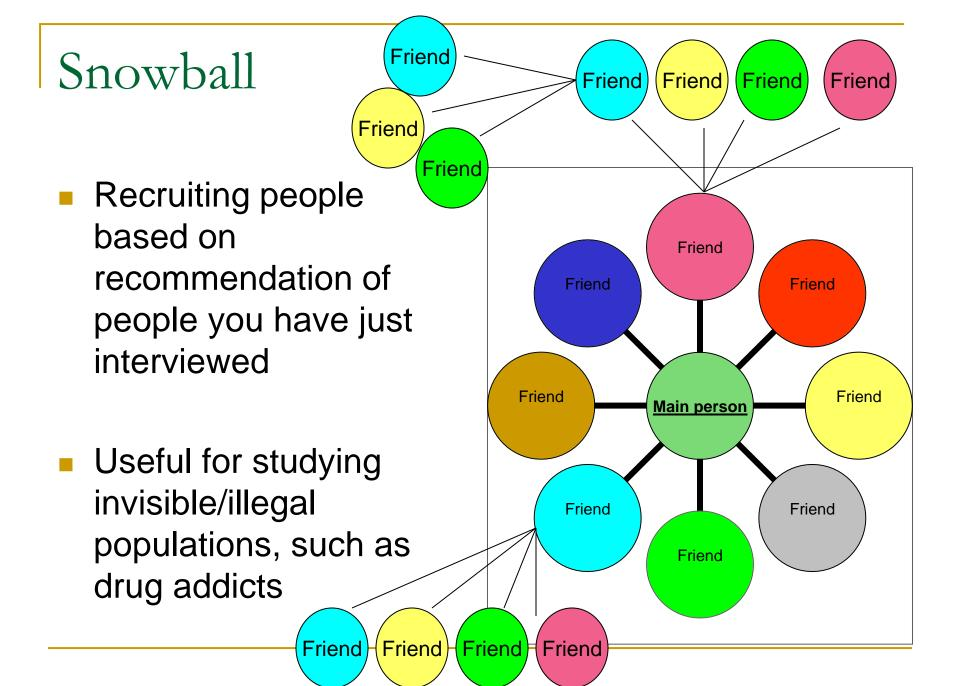
- Whoever happens to walk by your office; who's on the street when the camera crews come out
- If you have a choice, don't use this method. Often produces really wrong answers, because certain attributes tend to cluster with certain geographic and temporal variables.
  - For example, at 8am in Tokyo, most of the people on the street are workers heading for their jobs.
  - At 10am, there are many more people who don't work, and the proportion of women is much higher.
  - At midnight, there are young people and muggers.

#### Quota

- Haphazard sampling within categories
- Is an improvement on convenience sampling, but still has problems.
- How do you know which categories are key?
- How many do you get of each category?

#### Purposive/Judgment

- Selecting sample on the basis of knowledge of the research problem to allow selection of appropriate persons for inclusion in the sample
- Expert judgment picks useful cases for study
- Good for exploratory, qualitative work, and for pre-testing a questionnaire.

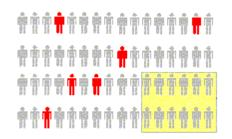


#### Non-sampling Errors

- An inadequate sampling frame (Noncoverage)
- Non-response from participants
- Response errors
- Coding and data entry errors

#### Types of Survey Errors

Coverage error



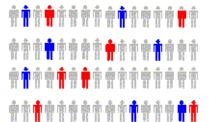
**Excluded from** frame.

Non response error



Follow up on non responses.

Sampling error



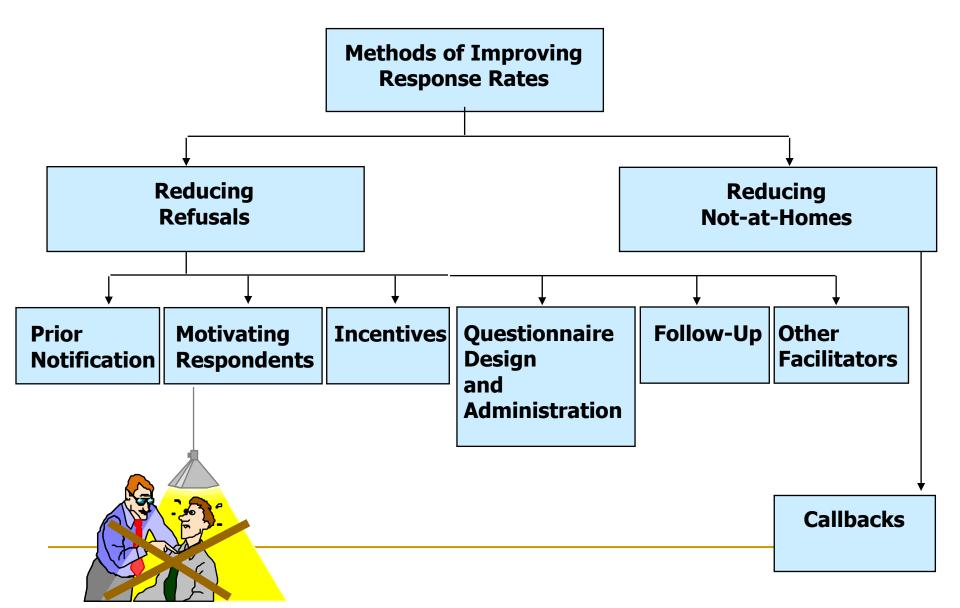
Measurement error

Chance differences from sample to sample.



**Bad Question!** 

#### Improving Response Rates



#### Evaluating Survey Worthiness

- What is the purpose of the survey?
- Is the survey based on a probability sample?
- Coverage error appropriate frame
- Non-response error follow up
- Measurement error good questions elicit good responses
- Sampling error always exists

### Sample size estimation

#### Sample Size

- Sample size relates to how many people to pick up for the study
- The question often asked is: How big a sample is necessary for a good survey?
- The main objective is to obtain both a desirable accuracy and a desirable confidence level with minimum cost.

#### Determination of Sample Size

- Type of analysis to be employed
- The level of precision needed
- Population homogeneity /heterogeneity
- Available resources
- Sampling technique used

#### Sample Size Calculation

$$n = \underline{z^2 p q}$$

$$d^2$$

- n: the desired sample size
- z: the standard normal deviate usually set at 1.96 (which corresponds to the 95% confidence level)
- p: the proportion in the target population to have a specific characteristic. If no estimate available set at 50% (or 0.50)
- **q**:1-p
- d: absolute precision or accuracy, normally set at 0.05.

#### Sample Size Calculation

$$n = (1.96)^2 (0.5) (0.5)$$
$$(0.05)^2$$

$$n = 384$$

#### Before you go to the field...

- Work plan
  - Time lines
  - Field work logistics
- Financing and budget
- Develop instruments
- Drawing a sample of household
- Training manual
- Pilot test

## Thank you

#### Sample Size Formula

$$n = \frac{z^2(pq)}{e^2}$$

#### where

n =the sample size

z = standard error associated with the chosen level of confidence (1.96)

p = estimated percent in the population

q = 100 - p

e = acceptable sample error