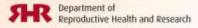
Updates on Contraceptive Technology Part 1

Kirsten Vogelsong
Mario Festin
Promoting Family Planning
Department of Reproductive Health and Research



Training Course in Sexual and Reproductive Health Research
Geneva 2014

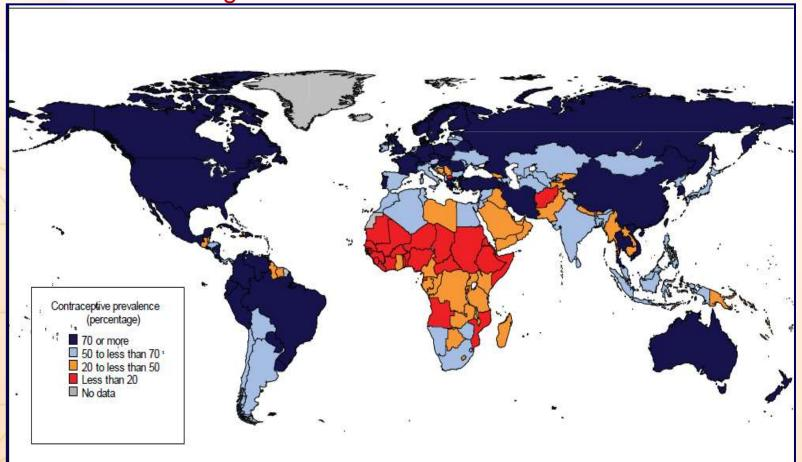


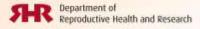




World contraceptive use

Percentage of women using some method of contraception among those aged 15-49 who are married or in a union








Comparing Effectiveness of Family Planning Methods

More effective

Less than 1 pregnancy per 100 women in one year











Vasectomy

How to make your method more effective

Implants, IUD, female sterilization:

After procedure, little or nothing to do or remember

Vasectomy: Use another method for first

3 months









Patch



Vaginal Ring

Injectables: Get repeat injections on time

Lactational Amenorrhea Method (for 6 months): Breastfeed often, day and night

Pills: Take a pill at the same time each day

Patch, ring: Keep in place, change on time



Condoms





Female Condoms



Fertility Awareness Methods

Condoms, diaphragm: Use correctly every time you have sex

Fertility awareness methods: Abstain or use condoms on fertile days. Standard Days Method and Two-Day Method may be easier to use.



About 30 pregnancies per 100 women in one year



Withdrawa



Spermicides

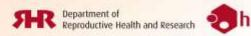
Withdrawal, spermicides: USE

correctly every time you have sex



Outline and objectives

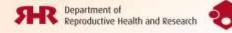
- Description of the method
- Mechanism of action
- Effectiveness
- Eligibility criteria
- Benefits and side effects
- Interventions for associated effects



Methods

- Combined oral contraceptives
- Injectable contraceptives, progestin-only
- Injectable contraceptives, combined
- Hormonal implants
- IUDs (copper bearing)
- LNG IUS
- Male and female condoms
- Other barrier methods
- Fertility awareness, lactational amenorrhea
- Emergency contraception
- Tubal libation and vasectomy
- Other methods



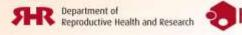


Combined Oral Contraceptive Pills (COCs)





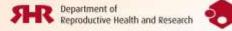




What are COCs? Traits and types

| Content | Combination of two hormones: estrogen and progestin | |
|----------------|--|--|
| Phasic | Monophasic, biphasic, triphasic | |
| Dose | Low-dose (most common): 30-35 µg of estrogen or less | |
| | High-dose: 50 µg of estrogen (used mostly for emergency contraception) | |
| Pills per pack | 21: all active pills (7-day break between packs) | |
| | 28: 21 active + 7 inactive pills (no break between packs) | |



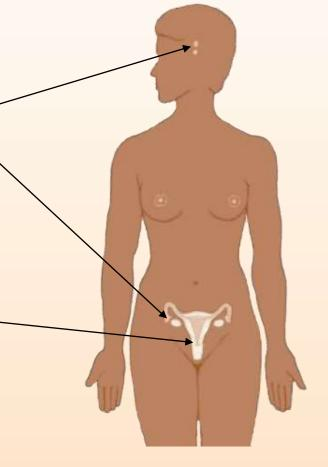




COCs: Mechanism of action

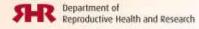
Suppresses hormones responsible for ovulation

Thickens — cervical mucus to block sperm



COCs have no effect on an existing pregnancy.







COCs: Characteristics

- Safe and more than 99% effective if used correctly
- May be stopped at any time
- Rapid return to fertility
- Do not interfere with sex
- Controlled by the woman
- Have health benefits

- Not as effective when not used correctly (92%)
- Require daily intake
- Do not provide protection from STIs/HIV
- Have side effects and rare adverse health risks

COCs: Side effects

Non-menstrual

- Nausea
- Weight change
- Dizziness
- Mild headaches
- Breast tenderness
- Mood changes

Menstrual

- Breakthrough light bleeding and spotting
- Amenorrhea

Side effects are not experienced by all users. They are not harmful but may be unpleasant.

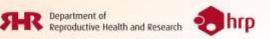
COCs: Health benefits

Non-menstrual

- Protection from ovarian and endometrial cancers
- Decreased symptoms of endometriosis
- Reduced risk of functional ovarian cysts, ectopic pregnancy and symptomatic PID

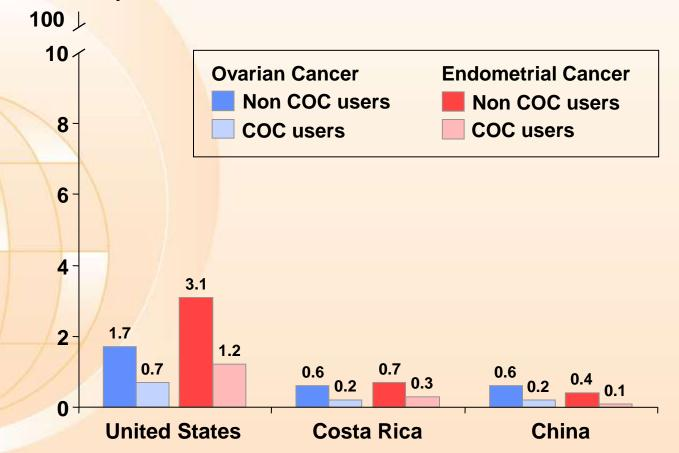
Menstrual

- Reduced symptoms of premenstrual syndrome
- Decreased bleeding during menses
- Reduced discomfort during menses



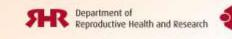
Ovarian and endometrial cancer protection effect of COC use

Lifetime risk of acquiring ovarian or endometrial cancer after 8+ years of COC use Number per 100 women



Reduces risk by more than 50%.

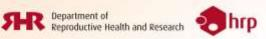
Protection develops after 12 months of use and is present for at least 15 years.





COCs: Health risks

- Risk of blood clots due to COC use is limited and concentrated among women who have additional risk factors (hypertension, diabetes, smoking).
- Screening for existing risk factors is important.
- Pregnancy presents a higher risk of blood clots than COC use does.



COC users and risk of blood clots

Estimates of venous thromboembolism per 100,000 woman-years

| | Incidence | Relative Risk |
|---------------------------------------|-----------|---------------|
| Young women in the general population | 4–5 | 1 |
| Low-dose COCs | 12–20 | 3–4 |
| High-dose COCs | 24–50 | 6–10 |
| Pregnant women | 48–60 | 12 |

Estimated number of heart attacks per million woman-years

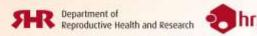
| | | Age 20-24 | Age 30-34 | Age 40-44 |
|---|----------------------|-----------|-----------|-----------|
| 1 | Healthy non-COC user | 0.14 | 1.7 | 21.3 |
| 4 | Healthy COC user | 0.34 | 4.2 | 53.2 |
| | COC user who smokes | 1.6 | 20.4 | 255 |
| | COC user with ↑ BP | 2.0 | 25.5 | 319 |



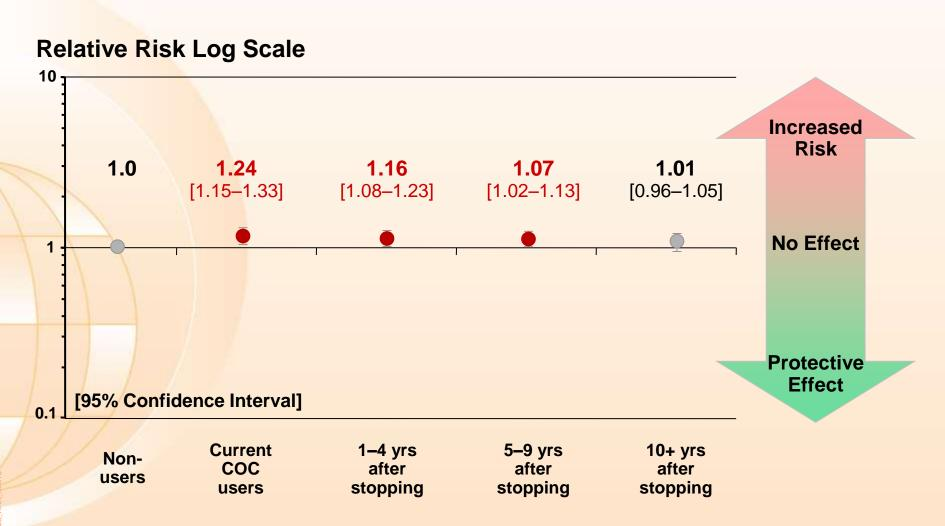
Source: WHO, 1998; Speroff, 2005.

COCs: Health risks - breast cancer

- No overall increase in breast cancer risk among women who ever used COCs.
- Very slight increase in breast cancer risk in current COC users and within 10 years of discontinuation.

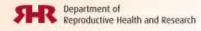


Relative risk for breast cancer among COC users and non-users



Source: Collaborative Group on Hormonal Factors in Breast Cancer, 1996; Milne, 2005; Silvera, 2005.







COCs: Health risks – cervical cancer

- Small increase in risk of cervical cancer among women with HPV who use COCs more than five years.
- COC users should follow the same cervical screening schedule as other women.

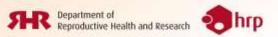


Who can initiate COCs

WHO Category 1 and 2 examples

| WHO Category | Conditions (selected examples) |
|-----------------|---|
| Category 1 | menarche to 39 yrs; nulliparous; endometriosis; endometrial or ovarian cancer; uterine fibroids; family history of breast cancer; varicose veins; irregular, heavy, or prolonged bleeding; anemia; STI/PID; hepatitis (chronic/carrier) |
| Category 2 | ≥40 yrs; breastfeeding ≥6 months postpartum; superficial thrombophlebitis; uncomplicated diabetes; cervical cancer; unexplained vaginal bleeding; undiagnosed breast mass |





Who should not initiate COCs

WHO Category 3 examples

WHO Category 3 Conditions

Postpartum:

Breastfeeding between 6 weeks and 6 months Non-breastfeeding <21 days

Vascular conditions:

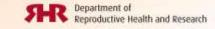
Hypertension (history of or BP 140-159/90–99) Migraine without aura (older than 35 yrs)

Liver conditions:

Symptomatic gall bladder disease (including medically-treated)

Drug interactions:

Use of rifampicin, rifabutin, ritonavir





Who should not initiate COCs

WHO Category 4 examples

WHO Category 4 Conditions

Breastfeeding: <6 weeks postpartum

Smoking: >15 cigarettes/day and >35 yrs old

Vascular conditions:

Hypertension (≥160/≥100)

Migraines with aura

Ischemic heart disease or stroke

Diabetes with vascular complications

Deep venous thrombosis (history or acute)

Pulmonary embolism (history or acute)

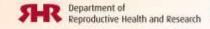
Rheumatic disease: lupus

Liver conditions:

Acute hepatitis

Severe liver disease and most liver tumors

Breast cancer: current or within 5 yrs





COC use by women with HIV

| WHO Eligibility Criteria | | |
|--|----------|--|
| Condition | Category | |
| HIV-infected | 1 | |
| AIDS | 1 | |
| ARV therapy (which does not contain ritonavir) | 2 | |
| Ritonavir/ ritonavir- boosted PIs (as part of ARV regimen) | 3 | |

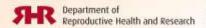
- Women with HIV or AIDS can use without restrictions
- Women on ARVs other than ritonavir can use COCs safely
- Should not be used by women who take ritonavir
- Using low-dose COCs is appropriate
- Condom use should be encouraged in addition to COCs

When to initiate COCs

- If starting during the first 5 days of the menstrual cycle, no backup method needed
- After day 5, rule out pregnancy and use backup method for the next 7 days
- Pregnancy can be ruled out if the woman:
 - Is fully breastfeeding, has no menses and her baby is less than 6 months old
 - Has abstained from intercourse since last menses or delivery
 - Had a baby in the past 4 weeks

Source: WHO, 2010.

- Started monthly bleeding within the past 7 days
- Had a miscarriage or an abortion in the past 7 days
- Is using a reliable contraceptive method consistently and correctly
- Negative pregnancy test or pelvic exam (if none of the above apply)





When to initiate COCs (continued)

After miscarriage or abortion

- If within 7 days after miscarriage or abortion, no backup method needed
- If more than 7 days after, rule out pregnancy, use backup method for 7 days

Switching from hormonal method

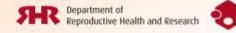
May start immediately, no backup method needed (with injectables, initiate within reinjection window)

Switching from nonhormonal method

- If starting within 5 days of start of menstrual cycle, no backup method needed
- If starting after day 5 of cycle, use backup method for 7 days

After using emergency contraceptive pills

initiate next day, use backup method for 7 days



How to take COCs: Missed pills

Miss 1 or 2 active pills in a row or start a pack 1 or 2 days late:

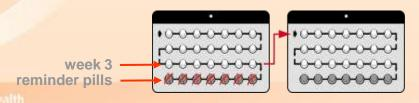
- Always take a pill as soon as possible
- Continue to take one pill every day
- No need for additional protection

Miss 3 or more active pills in a row or start pack 3 or more days late:


Take a pill as soon as possible, continue taking 1 pill each day, and use condoms or avoid sex for the next 7 days



If these pills were missed in week 3, ALSO
 skip the reminder pills and start a new pack



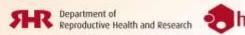




Correcting misconceptions

COCs:

- Do not build up in a woman's body. Women do not need a "rest" from taking COCs.
- Must be taken every day, whether or not a woman has sex that day.
- Do not make women infertile.
- Do not cause birth defects or multiple births.
- Do not change women's sexual behavior.
- Do not collect in the stomach. Instead, the pill dissolves each day.
- Do not disrupt an existing pregnancy.



Management of COC Side Effects

Non-menstrual problems

Counseling and reassurance are key

| Problem | Action/Management | | |
|---------------------|---|---|--|
| Common headaches | Reassure client: usually diminish over time; take painkillers | If side effects persist and are unacceptable to | |
| Nausea and vomiting | Take pills with food or at bedtime | client: if possible, switch pill formulations | |
| Weight change | Inform about healthy eating habits and exercise | or switch to another method | |





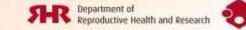
Management of COC Side Effects

Bleeding changes

| P | roblem | Action/Management | |
|----|---------------------------|---|--|
| | regular vaginal eeding | Reassure client: reinforce correct pill taking and review missed pill instructions; ask about other drugs that may interact with COCs; administer short course of non-steroidal anti-inflammatory drugs | If side effects persist and are unacceptable to client: if possible, switch pill formulations or switch to |
| Aı | menorrhea | Reassure client: no medical treatment necessary | another method |

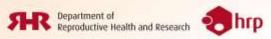
Source: CCP and WHO, 2011.





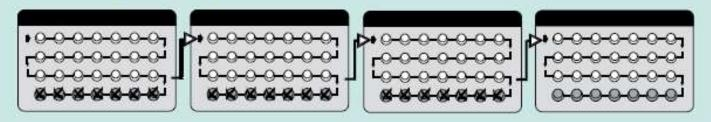
Extended use COCs

- Some users do not follow the usual cycle of 3 weeks on and 1 week off, rather take pills for 12 weeks without a break, followed by 1 week off.
- Have vaginal bleeding only 4 times a year or none at all.
- Reduces side effects (headaches, PMS, mood changes, bleeding) during the week without pills.

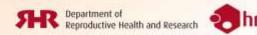


Extended use COCs

Extended Use Instructions



- Skip the last week of pills (without hormones) in 3 packs in a row.
 (21-day users skip the 7-day waits between the first 3 packs.) No backup method is needed during this time.
- Take all 4 weeks of pills in the 4th pack. (21-day users take all 3 weeks of pills in the 4th pack.) Expect some bleeding during this 4th week.
- Start the next pack of pills the day after taking the last pill in the 4th pack. (21-day users wait 7 days before starting the next pack.)

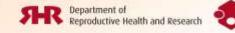


Progestin-Only Injectable Contraceptives: **DMPA** and **NET-EN**











What are progestin-only injectables?

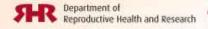
 Contraceptives administered by deep intramuscular or subcutaneous injection

 Contain progestin—similar to the natural hormone progesterone

 Hormone released into bloodstream slowly

Source: CCP and WHO, 2010.







Types of progestin-only injectables



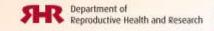
- DMPA (depot medroxyprogesterone acetate)
 - Injection every 13 weeks
- NET-EN (norethisterone enanthate)
 - Injection every 8 weeks



Have similar effectiveness and safety characteristics and eligibility criteria

Source: CCP and WHO, 2010; Kingsley, 2010.

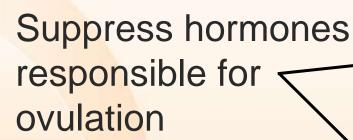






Progestin-only injectables:

Mechanism of action

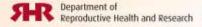


Thicken cervical mucus to block sperm

Injectables have no effect on an existing pregnancy

Source: Kingsley F and Salem R, 2010.







Characteristics of progestin-only injectables

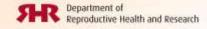
- Safe and highly effective
- Easy to use
- Can be discontinued without provider's help
- Can be provided outside of clinics
- Can be used by breastfeeding women

- Can be used privately
- Provide noncontraceptive health benefits

- Delay return to fertility
- Provide no protection from STIs/HIV

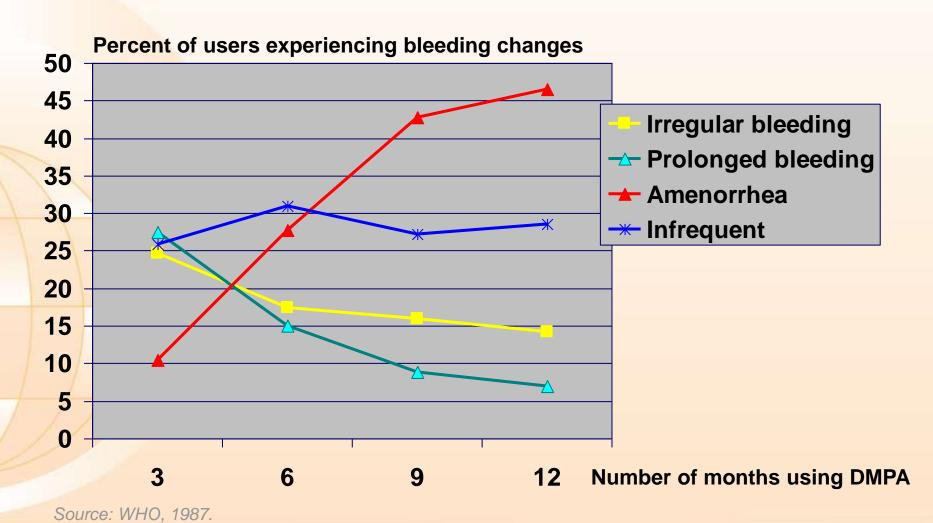
Source: CCP and WHO, 2011



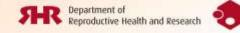




DMPA: Menstrual bleeding changes



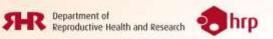




Other possible side effects

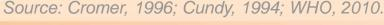
- Weight gain: Average 1–2 kg per year
- Less common:
 - Headaches
 - Dizziness
 - Abdominal bloating/ discomfort
 - Mood changes
 - Changes in sex drive
- Loss of bone density

One third of users discontinue during the first year because of side effects.

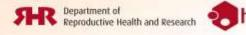


Effect of DMPA on bone density

- DMPA users have lower bone density than non-users
- Women initiating DMPA use as adults regain most lost bone following discontinuation
- Long-term effect in adolescents unknown
 - Possibility of osteoporosis
 - Long-term studies are needed
 - Generally acceptable to use







Comparing DMPA and NET-EN side effects

- No significant difference in:
 - Proportion of clients who experienced vaginal bleeding/spotting events
 - ☑ Duration of vaginal bleeding/spotting events at 12 and 24 months
 - Changes in body weight

Source: Draper et al., 2006.

- ☑ Changes in blood pressure
- ☑ Frequency of discontinuation at 12 months
- Reasons for discontinuation
- Women who receive appropriate counselling are more likely to continue using injectables.

Injectables and risk of breast cancer

 Recent large study found no increased risk of breast cancer in current or past DMPA users regardless of age and duration of use.

 Little research has been done on NET-EN.

Source: Strom et al, 2004

Reproductive Health and Research

Health benefits of DMPA and NET-EN

DMPA

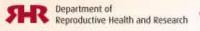
- Helps protect against endometrial cancer and uterine fibroids
- May help protect against symptomatic PID and irondeficiency anemia
- Reduces sickle cell crises in women with sickle cell anemia
- Reduces symptoms of endometriosis (pelvic pain, irregular bleeding)

NET-EN

Helps protect against iron-deficiency anemia

Source: CCP and WHO, 2011; Manchikanti, 2007.





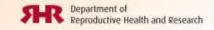


Who can use DMPA or NET-EN

WHO Category 1 and 2 examples

| WHO Category | Conditions (selected examples) | |
|-----------------|--|--|
| Category 1 | Age 18–45 years, nulliparous, smoking (any amount, any age), breastfeeding after 6 weeks postpartum, postabortion, acute or chronic hepatitis, STI, HIV/AIDS | |
| Category 2 | Age <18 years or >45, mild hypertension (BP <159/99 mmHg), non-vascular diabetes, prolonged or heavy bleeding, history of DVT | |







Who should not use DMPA or NET-EN

WHO Category 3 and 4 examples

WHO Category

Conditions (selected examples)

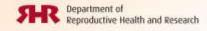
Category 3

Breastfeeding before 6 weeks postpartum, severe hypertension (≥160/≥100 mmHg), unexplained vaginal bleeding (before evaluation) acute DVT/PE, complicated diabetes, severe liver disease

Category 4

Current breast cancer








When to initiate injectables

- Anytime a provider is reasonably certain a woman is not pregnant:
 - Started menstrual period in the past 7 days
 - Fully breastfeeding, no menses, baby is less than 6 months
 - No intercourse since last menses or delivery
 - Had a baby in the past 4 weeks
 - Had miscarriage or abortion in past 7 days
 - Is using reliable contraceptive method consistently, correctly
- Negative pregnancy test or pelvic exam (if none of the above apply)






When to initiate injectables

(continued)

- First 7 days of menstrual cycle, no backup method
- After day 7 of menstrual cycle, rule out pregnancy and use backup method for 7 days
- Postpartum:
 - Not breastfeeding: Immediately (Rule out pregnancy after 4 weeks postpartum)
 - Breastfeeding: At or after 6 weeks postpartum








When to initiate injectables

(continued)

- Postabortion or post-miscarriage: Immediately, without backup method
- Switching from a hormonal method: Immediately, if it was used consistently and correctly
 - Switching from another injectable:
 Can have new injectable when repeat injection would have been given; no backup method needed
- After using ECPs: At same time as ECPs, or within
 7 days after start of menses, use backup method





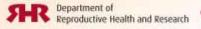


Correcting misconceptions

Progestin-only injectables:

- Can stop monthly bleeding, but this is not harmful
 - Blood is not building up inside the woman
 - It is similar to not having menses during pregnancy
 - Usually not a sign of pregnancy
- Do not disrupt an existing pregnancy
- Do not make women infertile







Bleeding changes

Counseling and reassurance are key

Problem

Irregular bleeding

(spotting or light bleeding at unexpected times that bothers the client)

Action/Management

- Reassure client that this is common and not harmful
- Recommend a 5-day course of mefenamic acid (500 mg 2 times per day after meals)
- Or 40 mg valdecoxib daily for 5 days, beginning when irregular bleeding starts


Reassure client: no medical treatment necessary

If side effects persist and are unacceptable to client, help her choose another method

Amenorrhea

Source: CCP and WHO, 2011.







Bleeding changes

Counseling and reassurance are key

Problem

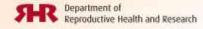
Heavy or prolonged bleeding (twice as much as usual or longer than 8 days)

Action/Management

- Reassure client that this is common, not harmful
- Recommend 5-day course of mefenamic acid (500 mg 2 times per day after meals); or 40 mg valdecoxib daily for 5 days; or COCs daily for 21 days; beginning when heavy bleeding starts
- Suggest iron tablets and foods high in iron to prevent anemia
- Consider underlying conditions if heavy bleeding continues or starts after several months
- If bleeding becomes a health threat, of if the woman wants, help her choose another method

Source: CCP and WHO, 2011.



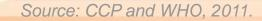


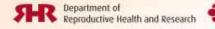


Management of progestin-only injectables side effects

Other side effects

| Problem Action/Management | |
|-----------------------------------|---|
| Common headaches, dizziness | Reassure and suggest painkillers; evaluate headaches that worsened after starting injectables. Dizziness: consider local remedies |
| Abdominal bloating/disomfort | Reassure; suggest local remedies. Refer for care if abdominal pain is severe. |
| Changes in mood or sex drive | Ask about changes in life that could affect mood or sex drive, including relationship changes. Give support as appropriate. For serious mood changes, refer for care. |
| Weight gain | Inform about healthy eating habits and exercise |







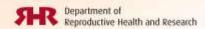
DMPA Injection Schedule

- Injection every 13 weeks
- Can be up to 2 weeks early or 4 weeks late



Source: WHO, 2010

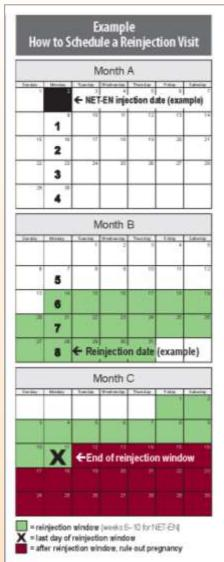






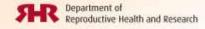
NET-EN Injection Schedule

- Injection every 8 weeks
- Can be up to 2 weeks early or 2 weeks late



Source: WHO, 2010



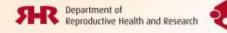




Combined Injectable Contraceptives







Combined injectables

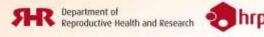
Also known as monthly injectables Two formulations available

Medroxyprogesterone acetate (MPA) 25mg
 + estradiol Cypionate 5 mg

Cyclofem, cyclo-provera, Lunelle, Novafem, Feminena

Norethisterone enanthate (NET-EN) 50 mg
 + estradiol valerate 5 mg
 Mesigyna, Norigynon





Combined injectables

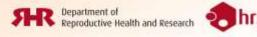
- Function largely like COCs
- Work primarily by preventing ovulation
- Less than 1 pregnancy per 100 women using monthly injectables over the first year (5 per 10,000 women), among women who receive their injections on time



Characteristics of combined injectables


- Do not require daily action
- Can be used privately
- Injections can be stopped at any time
- Good for spacing births

- Slightly delayed return to fertility
- No protection against sexually transmitted infections or HIV



Combined injectables: Differences from Progestin-only injectables

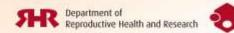
- Less progestin
- Contains an estrogen
- More regular bleeding, fewer bleeding disturbances. Amenorrhea possible
- Requires monthly (4-weekly) injections;
 can be up to 7 days early or late.



Combined injectables: Side effects

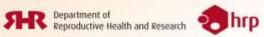
- Changes in bleeding patterns
 - Lighter bleeding, fewer days of bleeding
 - Irregular bleeding
 - Infrequent bleeding
 - Prolonged bleeding
 - Amenorrhea
- Weight gain
- Headaches
- Dizziness
- Breast tenderness





Combined injectables: Health risks and benefits

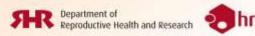
- Safe and suitable for nearly all women
- Long-term studies are limited
- Benefits and risks similar to those of COCs
 - Less effect on blood pressure, blood clotting, lipid metabolism, and liver function



Correcting misconceptions

Monthly injectables:

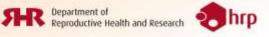
- Can stop monthly bleeding, but this is not harmful; blood does not build up inside the woman
- Are approved for marketing
- Do not make women infertile
- Do not cause early menopause
- Do not cause birth defects or multiple births
- Do not cause itching
- Do not change women's sexual behaviour



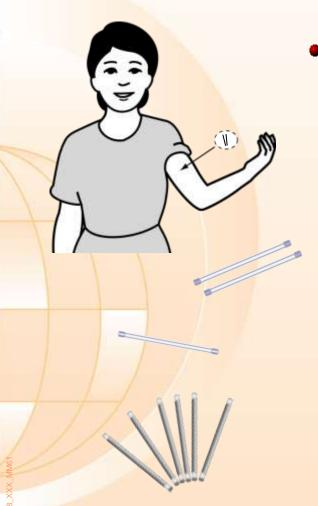
Progestin-Only Implants



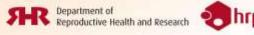




What are implants?



- Progestin-filled rods that are inserted under the skin
 - Jadelle: 2-rod system, effective for 5 years
 - Sino-implant (II): 2-rod system,
 effective for 4 years (possibly 5)
 - Implanon: 1-rod system,
 effective for 3 years (possibly longer)
 - Norplant: 6-capsule system, effective for 5 years (possibly 7); no longer manufactured but some women are still using it



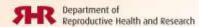
Implants: Mechanism of action

Suppresses hormones responsible for ovulation **Thickens** cervical mucus

to block sperm

Implants have no effect on an existing pregnancy.








Implants: Characteristics

- Very safe and 99.95% effective
- Easy to use
- Fertility returns without delay when removed
- Can be used by breastfeeding women
- Offer health benefits

- Have side effects
- Require minor surgery to insert and remove
- Cannot be initiated and discontinued without provider's help
- Provide no protection from STIs/HIV

Source: Hatcher, 2007; WHO, 2010; CCP and WHO, 2011.







Implants: Menstrual side effects


Many women experience changes in bleeding patterns, such as:

- Light bleeding/spotting
- Irregular bleeding
- Prolonged bleeding
- Infrequent bleeding
- Amenorrhea

Bleeding changes usually diminish after the first year of implant use.

Source: Shoupe, 1991; CCP and WHO, 2011; Mansour et al., 2008.







Menstrual bleeding patterns in users of two-rod implants


Data from Singapore study of 100 users:

| Bleeding Pattern | Year 1 | Year 5 |
|---------------------|--------|--------|
| Normal | 32.6% | 69.4% |
| Amenorrhea | 21.1% | 1.6% |
| Prolonged bleeding | 12.6% | 6.5% |
| Frequent bleeding | 5.3% | 3.2% |
| Infrequent bleeding | 9.5% | 1.6% |
| Irregular bleeding | 10.5% | 12.9% |

Nine women discontinued due to menstrual changes.

Source: Biswas et al., 1996.





Menstrual bleeding patterns in Implanon users

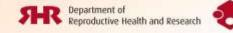
Data from 11 clinical trials; two years of use:

| Bleeding Irregularity | Frequency (%) |
|-----------------------|---------------|
| Amenorrhea | 22.2% |
| Infrequent bleeding | 33.6% |
| Prolonged bleeding | 17.7% |
| Frequent bleeding | 6.7% |

The discontinuation rate due to menstrual changes was 11.3%.

Source: Mansour et al., 2008.






Implants: Non-menstrual side effects

Some women may experience:

- Headaches
- Abdominal pain
- Acne (can worsen or improve)
- Weight change

- Breast tenderness
- Dizziness
- Mood changes
- Nausea

There are no known health risks associated with implant use.



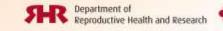
No significant metabolic effects

Researchers found that Jadelle or Implanon use resulted in no significant changes in:

- ✓ Lipid metabolism
- ✓ Carbohydrate metabolism
- ✓ Liver function
- √ Blood pressure
- ✓ Blood clotting

Source: Dorflinger L. 2002.






Complications from implant use are uncommon or rare

- Infection at insertion site
 - If occurs, most likely within the first 2 months
- Difficult removal
 - Rare if inserted properly and removed by a trained provider
- Expulsions
 - Rare; most occur within the first 4 months

Source: CCP and WHO, 2011.



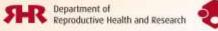


Implants: Health benefits

- Reduced risk of symptomatic pelvic inflammatory disease (PID)
- Reduced risk of iron-deficiency anemia
- Reduced risk of ectopic pregnancy
 - 6 per 100,000 in implant users
 - 650 per 100,000 in women using no contraception

Source: CCP and WHO, 2011; Task Force for Epidemiological Research on Reproductive Health, 1998.








Who can initiate implant use

WHO Category 1 and 2 examples

Implants are safe for nearly all women.

| WHO Category | Conditions (selected examples) |
|-----------------|---|
| Category 1 | Adolescents, nulliparous, breastfeeding after 6 weeks postpartum, heavy smokers, complicated valvular heart disease, endometriosis, endometrial or ovarian cancer, thyroid disorders, STI, HIV/AIDS |
| Category 2 | Blood pressure ≥160/100, history of DVT/PE, diabetes with vascular complications, heavy or prolonged vaginal bleeding patterns, multiple risk factors for CVD, antiretroviral therapy |





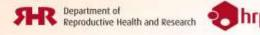
Who should not initiate implant use

WHO Category 3 and 4 examples

A small number of women may not be able to use implants.

| WHO Category | Conditions (selected examples) |
|-----------------|---|
| Category 3 | Breastfeeding before 6 weeks postpartum, acute DVT/PE, unexplained vaginal bleeding, history of breast cancer, severe liver disease and most liver tumors, certain cases of systemic lupus <i>Continuation only:</i> ischemic heart disease, stroke, migraine with aura |
| Category 4 | Current breast cancer |

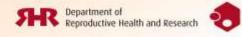




When to initiate implant use

- Anytime a provider is reasonably certain a woman is not pregnant
- Pregnancy can be ruled out if any of these situations apply:
 - Is fully breastfeeding, has no menses, and baby is less than 6 months
 - Abstained from intercourse since last menses or delivery
 - Had a baby in the past 4 weeks
 - Started monthly bleeding within the past 7 days (5 days for Implanon)
 - Had a miscarriage or abortion in the past 7 days (5 days for Implanon)
 - Is using a reliable contraceptive method consistently and correctly
- If none of the above apply, pregnancy can be ruled out by pregnancy test, pelvic exam, or by waiting till next menses



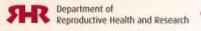


When to initiate implant use

(continued)

- First 7 days of menstrual cycle (5 days for Implanon), no backup method needed
- After 7th day of menstrual cycle (5th for Implanon),
 rule out pregnancy and use backup method for 7 days
- Postpartum
 - Not breastfeeding: immediately (no need to rule out pregnancy until 4 weeks postpartum)
 - Breastfeeding: delay 6 weeks







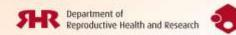
When to initiate implant use

(continued)

- Postabortion or miscarriage: immediately; without backup
- Switching from a hormonal method: immediately if it was used consistently and correctly



- Injectable users can have implants inserted within the reinjection window; without backup
- After using emergency contraceptive pills:
 - Insert within 7 days after start of next menstrual period (5 days for Implanon); provide with backup method during interim

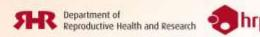


Management of implant side effects

Bleeding changes

Counseling and reassurance are key.

| Problem | Action/Management | |
|--------------------|---|--|
| Irregular bleeding | Reassure the client that this is common and not harmful Recommend a 5-day course of ibuprofen (up to 800 mg 3 times per day for 5 days) If no relief, offer COCs for 3 weeks If bleeding is heavy, iron tablets may prevent anemia | If side effects persist and are unacceptable to the client, help her choose another method |
| Amenorrhea | Reassure the client: no medical treatment necessary | |

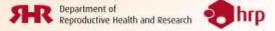


Management of implant side effects:

Non-menstrual problems

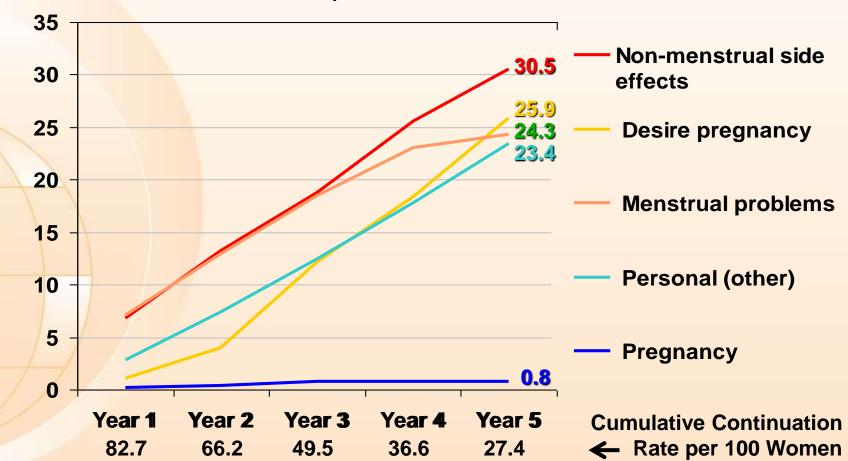
| Problem | Action/Managemen | nt |
|----------------------|---|---|
| Common headaches | Reassure and suggest painkillers; evaluate headaches that worsened since implant initiation | If side effects persist and are unacceptable to the |
| Mild abdominal pain | Reassure; suggest painkillers; follow-up if needed | client, counsel about nonhormonal methods |
| Breast tenderness | Recommend a supportive bra, compresses, or analgesics | |
| Weight change | Inform about healthy eating habits and exercise | |

Source: CCP and WHO, 2011.



Jadelle: Discontinuation rates and reasons for discontinuation

Cumulative Discontinuation Rate per 100 Women



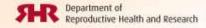
Management of implant side effects

Problems related to insertion

| Problem | Action/Management |
|---------------------------------|--|
| Pain after insertion or removal | Check that the bandage or gauze is not too tight; replace bandage; avoid pressing on site Give painkillers for a few days |
| Infection | Clean the infected area Give antibiotics for 7–10 days Remove implants if no improvement |
| Abscess | Clean, cut open, and drain the abscess Treat the wound Give antibiotics for 7–10 days Remove implants if no improvement |

Source: CCP and WHO, 2011.








Correcting misconceptions

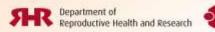
- Hormones do not remain in a woman's body after implants are removed
- Absence of monthly bleeding due to implants is not harmful
- Implants:
 - Do not make women infertile
 - Do not move to other parts of the body
 - Significantly reduce a woman's risk for ectopic pregnancy



Key counseling topics

- Explain the insertion and removal procedure
- Provide post-insertion instructions
- Explain the length of protection and when to return for removal or replacement
- Describe reasons to return for follow-up

| Implant Reminder Card | | |
|--|--|--|
| Client's name: Type of implant: Date inserted: Remove or replace by: Month: Year: | | |
| If you have any problems or questions, go to: | | |



Acknowledgments and references

- Main References:
 - Family Planning A Global Handbook for Providers (https://www.fphandbook.org/)
- Acknowledgements
 - Family Health International
 - Knowledge for Health
 - Institute of Reproductive Health

