

**Training Course in Sexual and Reproductive Health Research 2013** Module: Principles and Practice of Sexually Transmitted Infections Prevention and Care

> Comprehensive Cervical Cancer Prevention and Control: Strategies and Guidelines

Nathalie Broutet - WHO



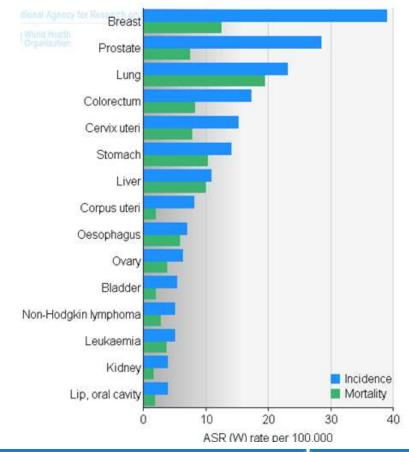


# Cervical Cancer Worldwide in 2008

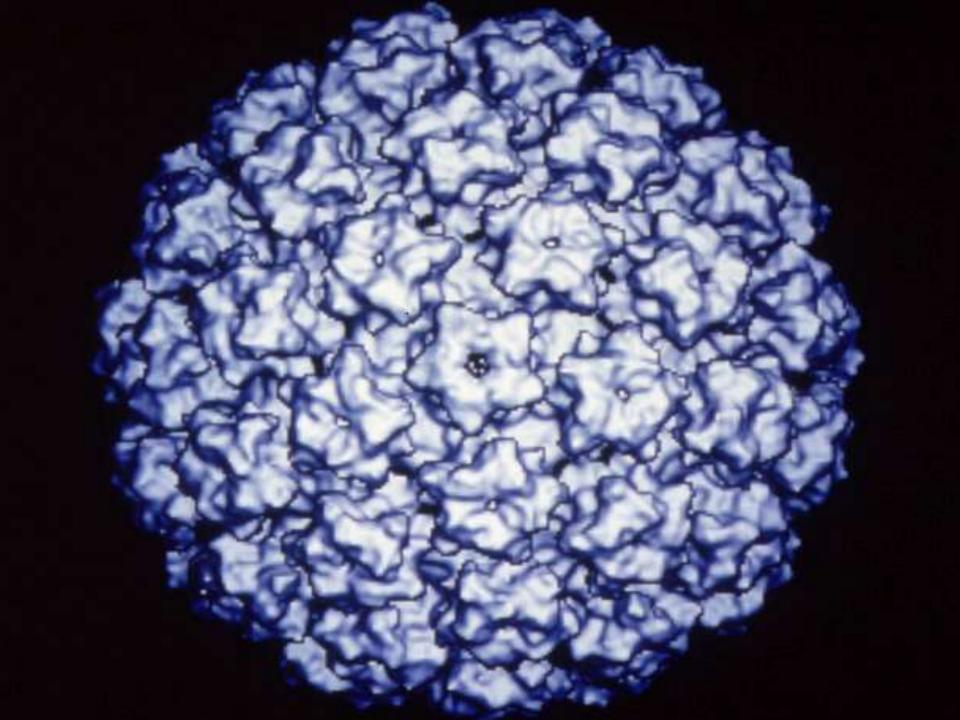
- 2<sup>nd</sup> most common cancer in women and 5<sup>th</sup> most common cancer overall
- An estimated 529,000 new cases and 274,000 deaths in 2008

Available at http://globocan.iarc.fr/

### Most frequent cancers for men and women







## HPV

## Over 100 types of HPV, most are not associated with cervical cancer or genital warts

Most genital HPV infections are transient and are not associated with persistent cervical disease



# Transmission of genital HPV

### Mainly sexual

- genital warts in couples
- rare in virgins
- increases with number of sexual partners
- HPV concordance in couples
- Highly contagious
- Vertical transmission
  - rare



### HPV Natural History

Cumulative risk HPV (Woodman, Lancet 2001):
 3 years: 44% / 5 years: 60%

1075 women (HPV- at entry) / 15-19 years

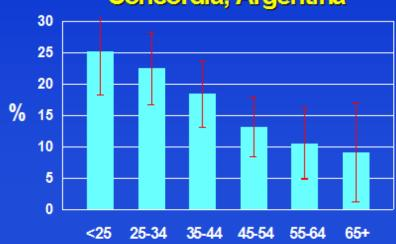
Mean carriage: 4-8 months

Multiple infections common

 Age distribution : generally decreasing in older ages but studies (Lazcano-Ponce, 2000) peak at <25 years increase from 45 years birth cohort (Peto et al 2000)

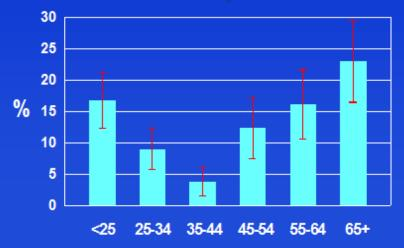


### Prevalence of HPV DNA in the general female population



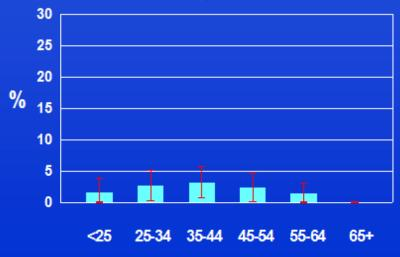
#### Concordia, Argentina

#### Morelos, Mexico

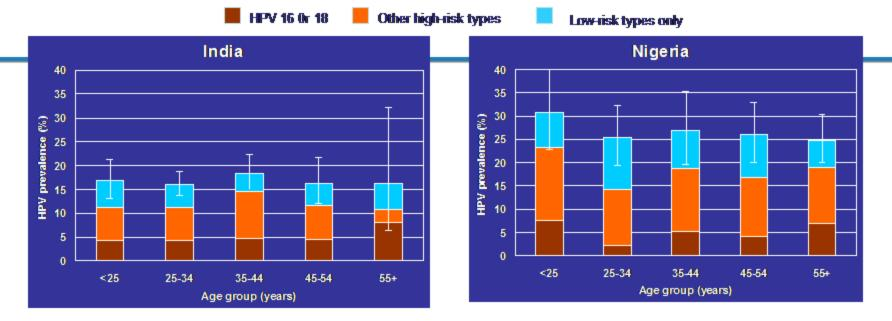


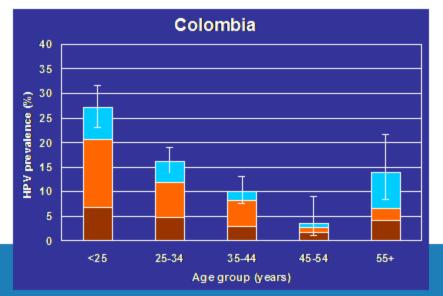
Ho Chi Minh, Vietnam

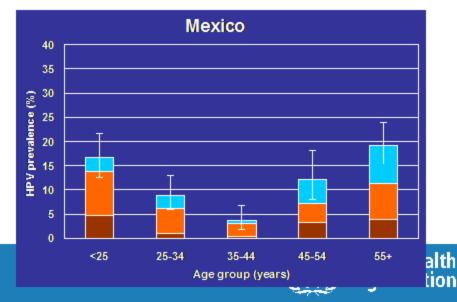
Hanoi, Vietnam



### Prevalence of cervical HPV DNA by age and HPV type in women with normal cytology: IARC Multi-centre HPV Prevalence Survey





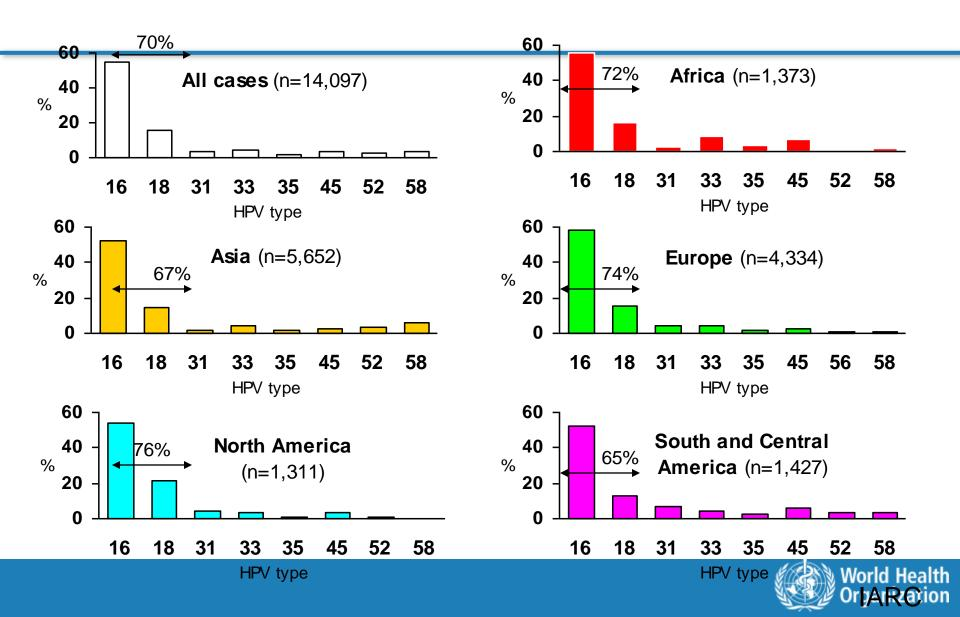


# Conditions associated with HPV types 16,18, 6, 11

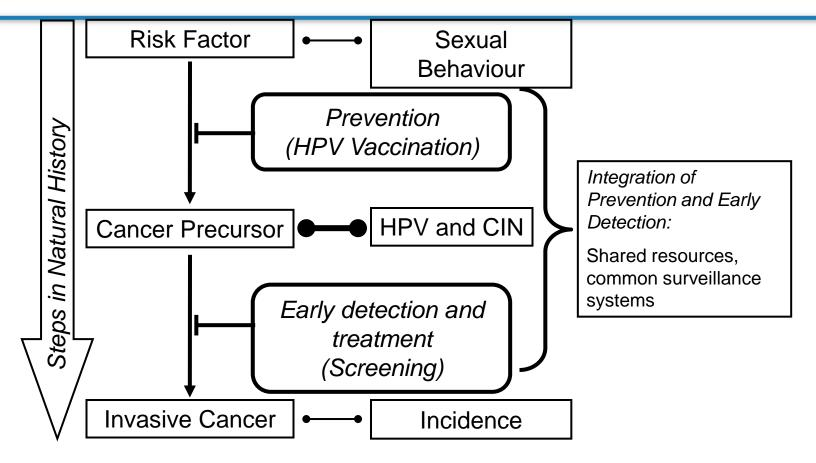
HPV 16, 18 attributable %	Estimated
- Cervical cancer	70 %
<ul> <li>High grade cervical abnormalities</li> </ul>	50 %
<ul> <li>Low grade cervical abnormalities</li> </ul>	30 %
– Anal cancer	~70 %
– Vulva / Vagina / Penile	~40 %
<ul> <li>Head and neck cancers</li> </ul>	~3-12 %
HPV 6, 11	
<ul> <li>Low grade cervical abnormalities</li> </ul>	10 %
<ul> <li>Genital warts</li> </ul>	90 %
<ul> <li>Recurrent respiratory papillomatosis (RRP)</li> </ul>	90 %

Clifford, BJ Ca 2003; Munoz Int J Cancer 2004; Brown J Clin Micro 1993; Carter Cancer Res 2001; Clifford Cancer Epi Biomarkers Prev 2005; Gissman Proc Natl Acad Science 1983; Kreimer Cancer Epidemiol Biomarkers Prev 2005

# 8 most common HPV types in 14,097 cases of invasive cervical cancer by region



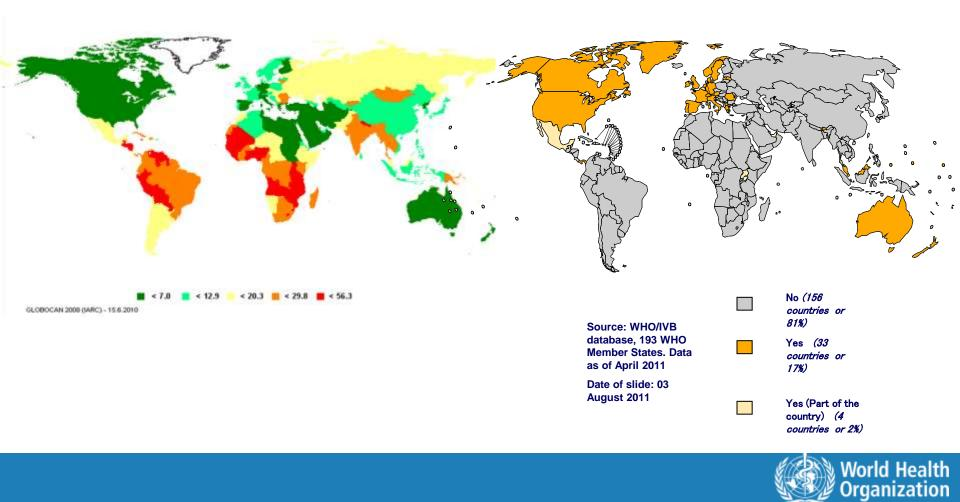
# Integration of cervical cancer prevention services





### Cervical Cancer Incidence Worldwide in 2008

Countries with HPV Vaccine in their National Immunization Schedule, 2010



## The issue

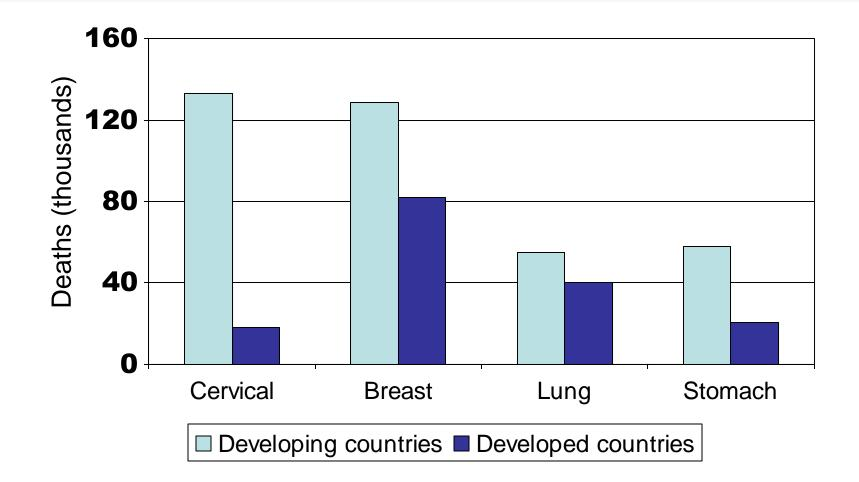
....we face a formidable gap between innovations in health (vaccines, tests, drugs and strategies for care) and their delivery to communities ...

Madon et al. Science December 2007



**13 PEPFAR meeting, Lusaka - Zambia** 26-28 June 2010

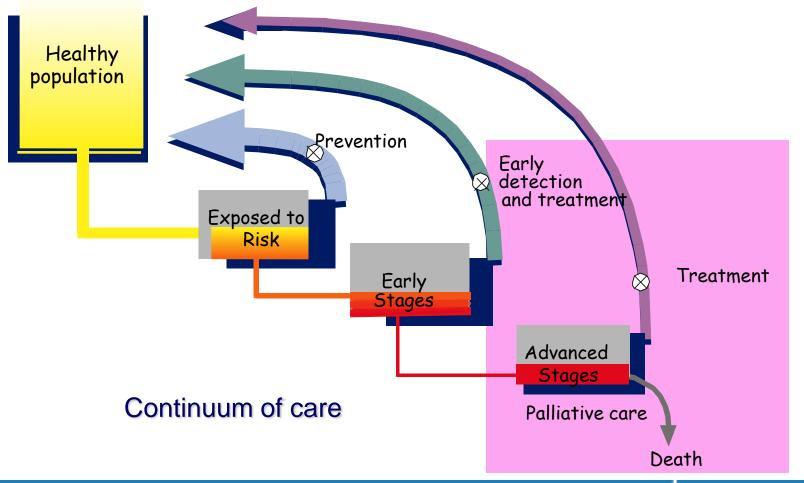
## Comparison with other cancers: number of deaths among women 25-64 years old



IARC, 2005 (based on: Yang B et al. Int J Cancer. 2004; 109: 418-424.)



## The WHO comprehensive approach to cancer control : no screening without treatment





## WHO Comprehensive Cervical Cancer Prevention and Control

- Primary prevention
  - Education to reduce high-risk sexual behavior to limit HPV transmission/acquisition
  - Delay age of first sexual intercourse
  - Condom use, limit number of partners, change in sexual behavior
  - HPV vaccination
- Early detection (secondary prevention)
  - Screening: Identify and treat precancerous lesions before they progress to cervical cancer
  - Early diagnosis: Identify and treat early cancer while the chance of cure is still good (reduces cervical cancer <u>mortality</u>)
- Tertiary prevention:
  - Treatment of invasive cancer
  - Palliative care

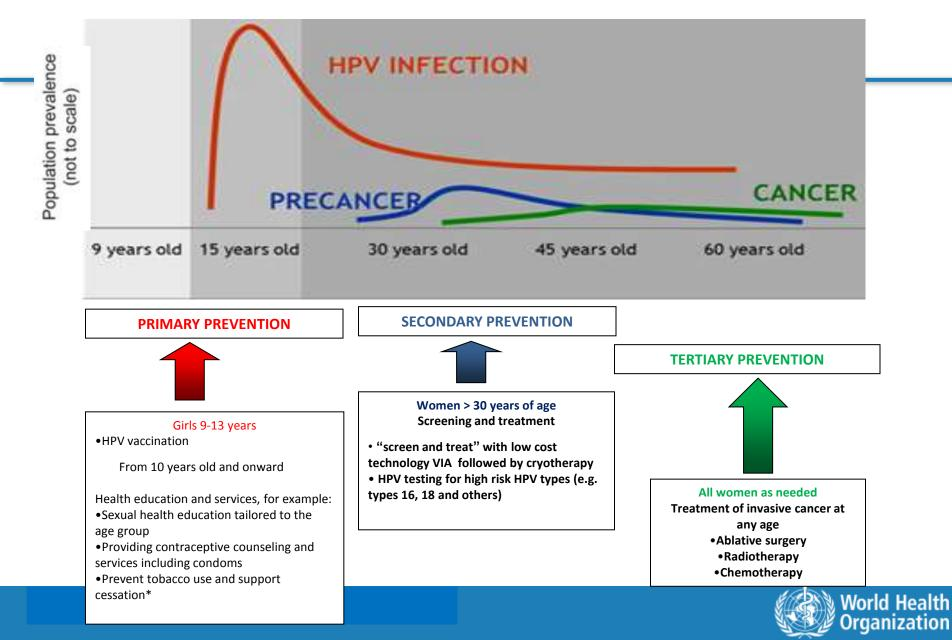
#### **Health System strengthening**

Economic efficiency and disease-control best practices are in agreement for cervical cancer

Source : Ginsberg GM, Tan-Torres Edejer T, Lauer JA, Sepulveda C. *Vaccine*, 2009, 27: 6060–6079



## Comprehensive approach: Programmatic interventions over the life course to prevent HPV infection and cervical cancer



# Opportunities

- New vaccines
  - Offer a completely new strategy for prevention
- New assays and new algorithms for improved cervical cancer screening
  - May permit identification of precancerous and cancerous lesions with greater accuracy, less complexity, and fewer barriers to access
- New technology offers new possibilities for widespread access to effective prevention, i.e., ability to reduce inequity
- New advocates, new interest, new energy



# Primary Prevention: new opportunities

# New target population: not one previously served routinely by immunization programs



Source: Blumenthal 1994; Gaffikin 1997.

## Since 2006: Current WHO recommendations for HPV Vaccines

- HPV vaccines are prepared from virus-like particles using recombinant technology and are non-infectious
- Two vaccines currently available and as of July 2009 both WHO prequalified (means UN can procure):
  - Cervarix® (bivalent): Prevents precancerous lesions/cancers from HPV types 16 and 18.
  - Gardasil®/Silgard® (quadrivalent): Prevents precancerous lesions, cancer, and anogenital warts from four HPV types 6, 11, 16 and 18.
- Neither vaccine will treat women with current HPV infection
- Work best in HPV naïve individuals to the vaccine types
- Quadrivalent vaccine licensed in >100 countries and bivalent vaccine licensed in >60 countries
- Cost >US\$100/dose in developed; reports of US\$30/dose in some selected developing countries. (Needs to be in the order of <US\$5/dose to be cost-effective)</li>







		-	
	Gardasil®/Silgard®	Cervarix®	
Manufacturer	Merck & Co., Inc.	GlaxoSmithKline (GSK) Biologicals	
Prophylactic Vaccine	VLP vaccine based on recombinant yeast technology	VLP vaccine based on recombinant baculovirus technology	
HPV types	6, 11, 16, and 18 protects against cervical cancer and genital warts	16 and 18 protects against cervical cancer	
Adjuvant	Alum (aluminium salt): 225 μg Aluminum Hydroxyphosphate Sulfate	AS04 (alum plus proprietary adjuvant MPL): 500 μg Aluminum Hydroxide 50 μg 3-deacylated Monophosphoryl Lipid A	
Regulatory status	<ul> <li>Country of manufacture: USA.</li> <li>Licensed by FDA (USA) in 2006</li> <li>Licensed in &gt;100 countries</li> </ul>	<ul> <li>Country of manufacture: Belgium</li> <li>Approved by EMEA (EU) in 2007</li> <li>Licensed &gt;60 countries</li> </ul>	
Population licensed	<ul> <li>Females aged 9-26 yrs (age varies by country)</li> <li>Males aged 9-15 yrs few countries</li> </ul>	<ul> <li>Females aged 10-55 yrs (age varies by country)</li> </ul>	
Composition	20 μg HPV 6 / 40 μg HPV 11 / 40 μg HPV 16 20 μg HPV 18	20 μg HPV 16 20 μg HPV 18	
Schedule	<i>3 injections at months 0, 2, and 6</i>	<i>3 injections at months 0, 1, and 6</i>	
Administration	Liquid, intramuscular 0.5 mL injection	Liquid, intramuscular 0.5 mL injection	
Cold chain	Storage +2°C to +8°C; must not be frozen	Storage +2°C to +8°C; must not be frozen	



## WHO Vaccine Policy

2009, 84, 117-132



Organisation mondiale de la Santé

### Weekly epidemiological record Relevé épidémiologique hebdomadaire

10 APRIL 2009, 84th YEAR / 10 AVRIL 2009, 84° ANNÉE No. 15, 2009, 84, 117–132 http://www.who.int/wer

#### Contents

- 117 Outbreak news
  - Meningococcal disease, African meningitis belt

118 Human papillomavirus vaccines WHO position paper

- 131 WHO Strategic Advisory Group of Experts on immunization: request for nominations
- 132 WHO web sites on infectious diseases

#### Sommaire

117 Le point sur les épidémies

#### OUTBREAK NEWS

#### Meningococcal disease, African meningitis belt

During the first 11 weeks of 2009 (1 January - 15 March), a total of 24 868 suspected cases of meningococcal disease, including 1513 deaths,<sup>1</sup> were reported to WHO by countries of the African meningitis belt. Of these cases, >85% occurred in one epidemic foci encompassing northern Nigeria and Niger and were characterized by the predominance of *Neisseria meninaitidis* serogroup A

#### LE POINT SUR LES ÉPIDÉMIES

#### Méningococcie, ceinture de la méningite en Afrique

Au cours des 11 premières semaines de 2009 (du 1<sup>er</sup> janvier au 15 mars), un total de 24 868 cas présumés de méningite, dont 1513 mortels, ont été notifiés à l'OMS par les pays de la ceinture de la méningite.<sup>1</sup> Parmi ces cas, >85% de ces cas se sont produits dans un seul foyer épidémique englobant le nord du Nigéria et le Niger et ils se caractérisent par une prédominance du sérogroupe A de Neisseria meningitidis



No. 15

## WHO Position Paper – Primary Target

- WHO recommends that HPV vaccination should be introduced into national immunization programmes where:
  - prevention of cervical cancer & other HPV-related diseases is a public health priority,
  - vaccine introduction is programmatically feasible, and financially sustainable;
  - the cost-effectiveness aspects have been duly considered.
- Initially prioritize high coverage in primary target population of girls 9-10 through 13 years.
- Three doses over 6 months
- Need for booster doses not established. Still monitoring but very effective and likely long lasting protection.



## WHO Position Paper - Other Groups

- Vaccination of <u>older adolescent females or young women</u> only recommended if a significant proportion likely to be naïve to vaccine-related HPV types; feasible, affordable, and cost-effective; does not divert resources from primary target or screening programmes.
- Vaccination of <u>males</u> for prevention of cervical cancer <u>not</u> recommended at this time.
  - Strategies that achieve >70% of young adolescent girls are more costeffective than vaccinating both boys & girls.
- Immunocompromised females limited data (more soon). HIV testing not needed. Vaccine benefits because of increased risk.



## WHO Position Paper - Implementation

- HPV vaccination to be part of a coordinated cervical cancer and other HPVrelated diseases prevention strategy including:
  - Education to reduce risk behaviours;
  - Screening;
  - Diagnosis and treatment.
- Seek opportunities to link with other adolescent health services.
- Not replace, undermine or divert funding from effective cervical screening programmes (30% of cervical cancer caused by HPV types other than 16 & 18).
- HPV vaccination should not be deferred in countries if above cannot be implemented at the time when vaccination could be introduced.



### Dramatic media report of vaccine risk UK 2009



NHS Trust suspends cervical cancer vaccinations after girl, 14, dies within hours of jab By DANIEL MARTIN Last updated at 1:43 PM on 02nd October 2009





# HPV vaccine: an entry point for integrated services to adolescents



- Adolescents represent 1 in 5 of the world's population.
- Adolescent girls are particularly vulnerable and deserve special attention.
- HPV vaccine is an effective new tool that targets adolescent girls.
- The HPV vaccine provides an opportunity to reach adolescents with a wider range of proven health information and services
- The tools are available



# Education of patients, parent and communities

- Messages and patient or parental notification, approval or consent methods, should be tailored to local cultural context and information needs of various audiences (e.g., candidates, parents, clinicians)
- Messages should stress that vaccines:
  - Do not cure cancer
  - Prevent some HPV-related cancers
  - Are most effective when given before onset of sexual activity
  - Require 3 doses
  - Not recommended for pregnant females
  - Will not prevent HIV, other STI, or pregnancy
  - Quadrivalent vaccine programmes may note wart prevention.
- Educational campaigns are recommended to improve knowledge about cervical cancer and HPV to increase vaccine acceptance.



Photo: PATH



# Still... secondary prevention is needed at adult age

- Up to 30% of all cervical cancer cases caused by HPV types other than 16 and 18 : need for future cervical cancer screening
- Unknown on cx ca
- Screening of the non vaccinated population



# Which screening test for which population and where?

#### **Conventional pap smear**



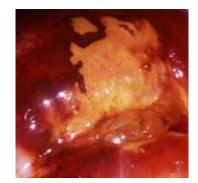
### Hybrid Capture<sup>®</sup> 2 DNA test



## Visual inspection with acetic acid (VIA)



Visual inspection with Lugol's iodine (VILI)



### **CareHPV** rapid DNA test





# Secondary prevention: why new approaches are needed?

- Clinical expertise limited
- <u>Very</u> limited capacity for confirmatory or diagnostic testing
- Poor Infrastructure
  - Limited reporting, monitoring
  - Difficult to contact patients
- Available and accepted screening methods (pap smear) are not practical or accessible to the majority of women living in many countries
- Predictive value of actual screening tests will change with implementation of HPV vaccination







# Alternative programmatic approaches for cervical cancer screening

- Conventional approach: screen, diagnose, confirm, and treat
- New paradigms: "screen and treat approaches" (ACCP)
  - Screen and treat (1 or 2 visits)
  - Screen, see (colposcopy), and treat (1 to 2 visits) (with later histological confirmation)
- Appropriate use of screening tests: cytology, visual methods, HPV DNA assays
- Supporting Ministries of Health to strengthen evidence-based cervical cancer screening programmes – different combinations may be used in different countries



## Characterictics of screening tests for secondary prevention

Characteristics	Conventional cytology	HPV DNA tests	Visual inspection tests		
			VIA	VILI	
Sensitivity	47-62%	66-100%	67-79%	78-98%	
Specificity (for high-grade	60-95%	62-96%	49-86%	73-91%	
lesions and invasive cancer)	Assessed over the last 50 years in a	Assessed over the last decade in	Assessed over the last decade in	Assessed by IARC over the last four	
Comments	wide range of settings in developed and developing countries	wide range of many settings in settings in developed and relatively few in	relatively few in developing	many settings in years developing coun countries N ev	years in India and 3 countries in Africa. Need further evaluation for reproducibility
Number of visits required for screening and treatment	2 or more visits	2 or more visits	Can be used in single-visit or 'see and treat' approach where outpatient treatment is available		

Source: Sankaranarayan et al. Int J Obstet Gynaecol, 2005.



Cluster Randomised Controlled Trial of VIA Screening, Dindigul District, India

113 Village clusters
80 252 eligible women aged 30-59 years

Intervention: Single screening
Follow-up: 7 years

R. Sankaranarayanan et al. Effect of visual screening on cervical cancer incidence and mortality in Tamil Nadu, India: a cluster-randomised trial *Lancet*, August 4, 2007

Overall and age-specific hazard ratio for incidence for all cervical cancers and for cervical cancer deaths

CI)*	Hazard ratio (95%			
Control group	1.0			
Intervention group (VIA)				
<u>Overall</u>				
Cervical cancer incidence	0.75 (0.59-0.95)			
Cervical cancer death	0.65 (0.47-0.89)			
<u>30-39 years</u>				
<b>Cervical cancer incidence</b>	0.62 (0.40-0.96)			
Cervical cancer death	0.34 (0.18-0.66)			
<u>40-49 years</u>				
<b>Cervical cancer incidence</b>	0.82 (0.55-1.24)			
Cervical cancer death	0.55 (0.31-1.00)			
<u>50-59 years</u>				
Cervical cancer incidence	0.76 (0.50-1.16)			
<b>Cervical cancer death</b> * C.I.: Confidence interval	0.99 (0.58-1.66)			

## Efficacy of visual screening

- VIA has been associated with a 37% reduction in the prevalence of CIN 2 and 3 lesions in a randomized trial in South Africa, when VIA positive women were treated with cryotherapy
- A single round of VIA screening followed by cryotherapy has been associated with a 30% reduction in cervical cancer incidence and 35% reduction in cervical cancer mortality in a randomized trial in Dindigul district, India

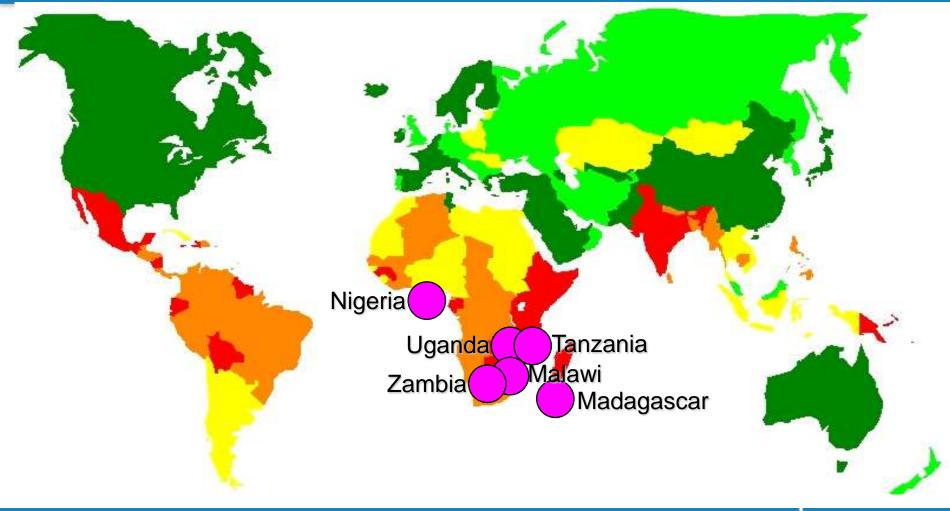
Denny *et al.,* JAMA 2005;294:2173-81 Sankaranarayanan *et al.,* Lancet 2007;37:398-406



# Example of the introduction of a VIA-cryo based programme in six African countries.



### Sub Saharan Africa / WHO Pilot projects Madagascar, Malawi, Nigeria, Tanzania, Uganda, Zambia 2007-2010





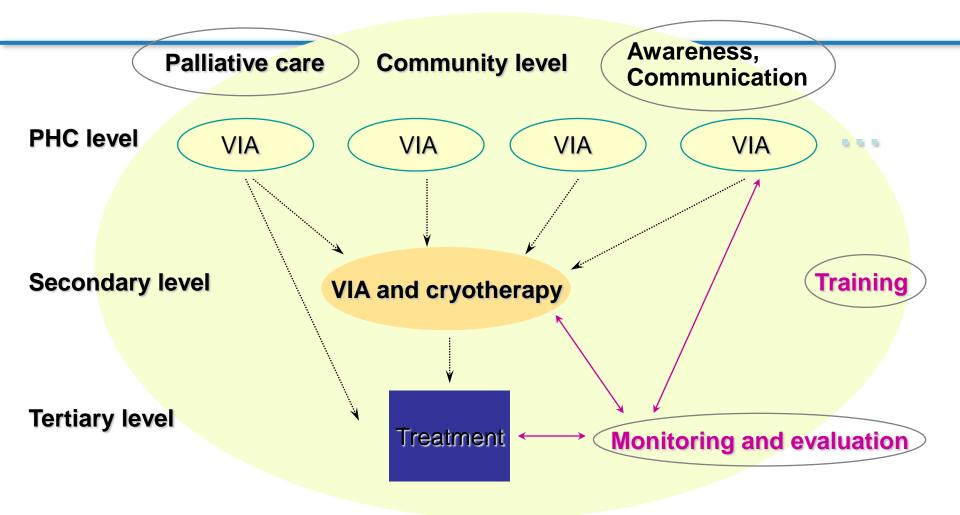
#### Sub Saharan Africa / WHO Pilot projects Madagascar, Malawi, Nigeria, Tanzania, Uganda, Zambia

## **Basic Planning steps:**

- Analysis the policies
- Assess magnitude of the problem;
- Create a National steering committee;
- Discuss and agree on cost effective intervention adequate to country context;
- Identify pilot sites;
- Implement intervention.

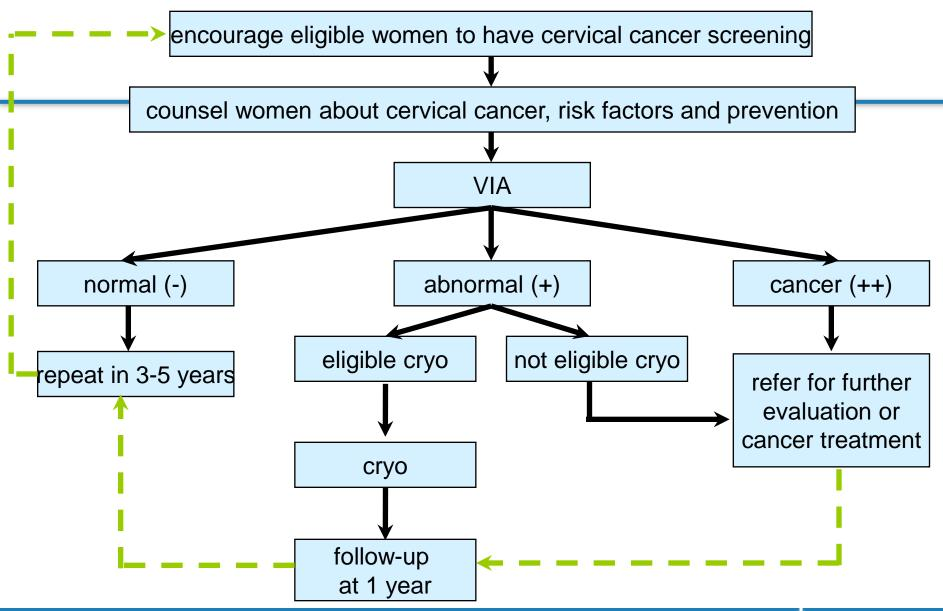


### Strengthening Cervical Cancer Prevention Programme – Operational framework





## **Patient Algorithm**





## Sites activity

Site	Country	No Screened	Screened Positive N (%)	) Final data collect
Moshi	Tanzania	2,636	311 (11.8)	December 2008
Antanannarivo	Madagascar	3,746	422 (11.3)	
Blantyre	Malawi	1,221	151 (12.4)	February 2008
Sagamu	Nigeria	5,529	317 (5.7)	January 2008
Peramiho	Tanzania	2,754	213 (7.7)	December 2008
Masaka	Uganda	2,312	180 (7.8)	January 2009
Lusaka	Zambia	1,381	386 (28.0)	November 2008
Total		19,579	1,980 (10.1)	





Cervical cancer screening counsel in Tanzania



Visual inspection with acetic acid in Zambia

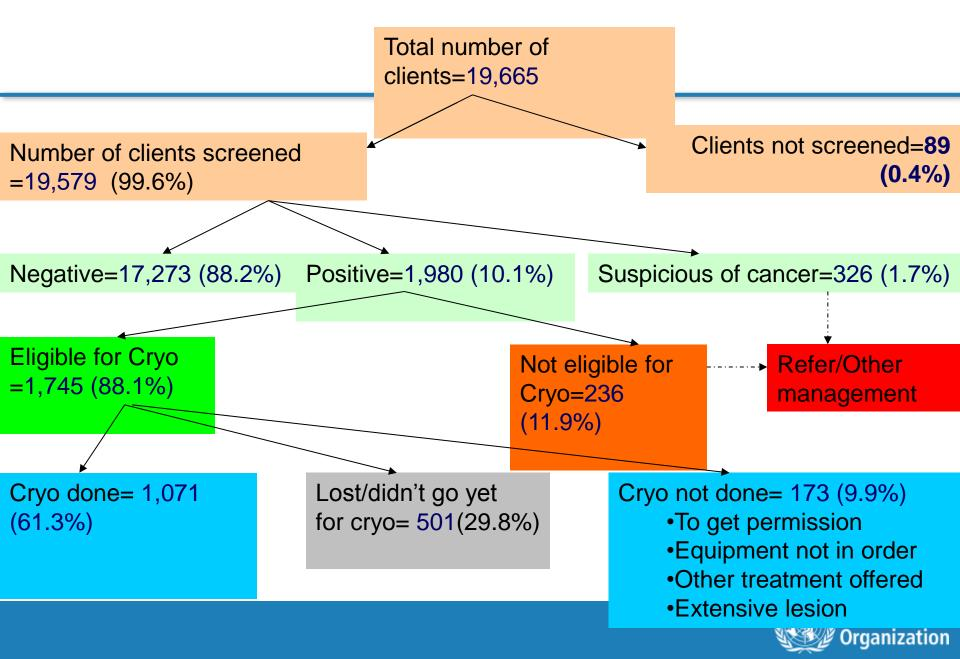


Interview of eligible women in Uganda

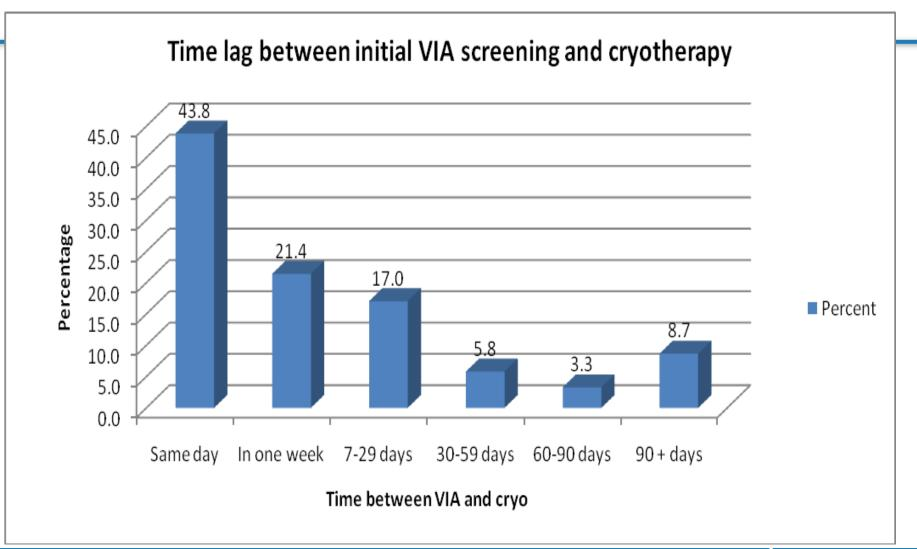


Woman reassurance in Madagascar

### Preliminary results: Project summary

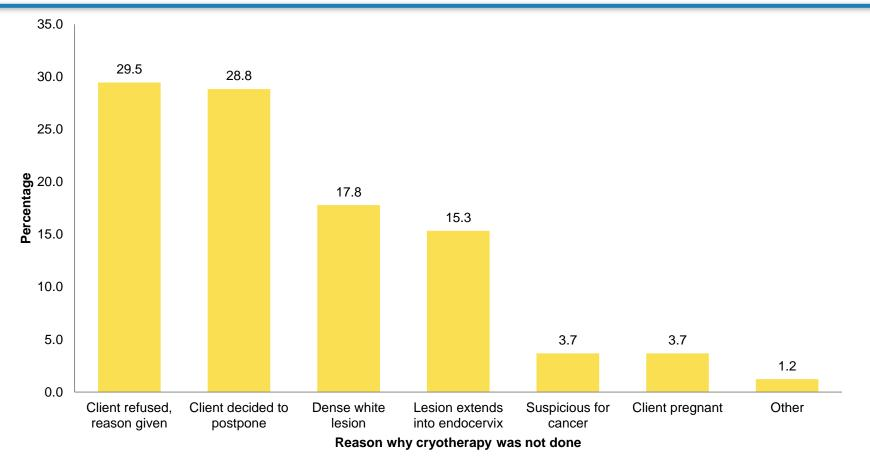


# Time lag between initial screening and cryotherapy





# Reasons why cryotherapy was not done





#### N=163(missing data 10)

### **Suspected Cancer at screening Suspected cancer** as at time of screening= 326 No information Investigated= 131 about them=195 Outcome not Cancer=108 No cancer=10 known=13 **Final treatment Treatment given** given=104 not known=4 World Health Organization

#### Sub Saharan Africa / WHO Pilot projects Madagascar, Malawi, Nigeria, Tanzania, Uganda, Zambia

### **Challenges:**

- Monitoring performance and quality of the programme
- Feed back from referral
- Lag between screening and treatment is long (waiting list)
- A too important proportion of cryotherapy eligible have not been treated
- Cryotherapy equipment shortage: frequent break down interrupts work



#### Sub Saharan Africa / WHO Pilot projects Madagascar, Malawi, Nigeria, Tanzania, Uganda, Zambia Challenges:

- Lack of human resources;
- Low coverage of health facilities;
- Lack of awareness, even among health care workers;
- Implementing supervision;
- Integration with other services at the primary health care level;
- Lack of funding.




Sub Saharan Africa / WHO Pilot projects Madagascar, Malawi, Nigeria, Tanzania, Uganda, Zambia

## Key issues for programmes

- Choice of the algorithm to increase screening and treatment coverage
- VIA/Cryotherapy is acceptable, but procurement is an issue
- Important lessons learnt for scaling-up in countries
  - Importance of supervision
  - Organisation of training
  - Monitoring and evaluation (lack of cancer registry)
  - Feedback of referral
- Access to treatment for high grade lesions and cervical cancer has to be in place
- Implementation of policy should include linkages with HIV and SRH as well as related programmes.



# Key recommendations on screen and treat



#### For the update of the C4-GEP



## Screening options (with or without triage or diagnosis confirmation), subpopulations and outcomes

Screening options to evaluate	Subpopulations	Outcomes (after treatment)
<ol> <li>VIA</li> <li>HPV</li> <li>HPV (and if positive) followed by VIA</li> <li>HPV (and if positive) followed by colposcopy +/- biopsies</li> <li>Cytology (and if positive) followed by colposcopy +/- biopsies</li> <li>HPV (and if positive) followed by reflex cytology, followed by colposcopy +/- biopsies</li> </ol>	1. HIV+ 2. Age (<25, 25- 30, 30-50, >50)	<ol> <li>Mortality from cervical cancer</li> <li>Cervical cancer Incidence,</li> <li>Detected CIN 2,3</li> <li>SE of treatment: Infections, fertility/ prematurity, bleeding</li> <li>Compliance to Treatment (vary by test)</li> <li>Coverage with screening method: does it actually improve coverage or acceptability (surrogate)</li> <li>Secondary health benefits of screening visit (identify other diseases for example infections particularly STI, family planning information, sexual health information)</li> </ol>



# Treatment options, subpopulations and outcomes

Treatment options to evaluate	Subpopulations	Outcomes
<ol> <li>Cryotherapy</li> <li>LEEP</li> <li>Cold knife conization (CKC)</li> </ol>	<ol> <li>Size of lesion: &lt;&gt;75% portio or 3 out of 4 quadrants</li> <li>HIV status</li> <li>Grade of lesion by histology: CIN 2-3, glandular</li> <li>Extension of lesion into the endocervical canal</li> <li>Age &lt;&gt;50</li> </ol>	<ol> <li>CIN 2,3 (6 or 12 months, 24 months of follow up)</li> <li>HPV negative (6,12 and 24 months)</li> <li>Infectious complications: PID</li> <li>Fertility: Premature delivery, infertility, maternal death, fetal/neonatal spontaneous abortions</li> <li>Bleeding: two groups: Major (requires hospitalization/blood transfusion); and Minor (requires packing or suturing)</li> <li>Damage to other organs/other surgery required – such as injury to bladder or urethra.</li> </ol>



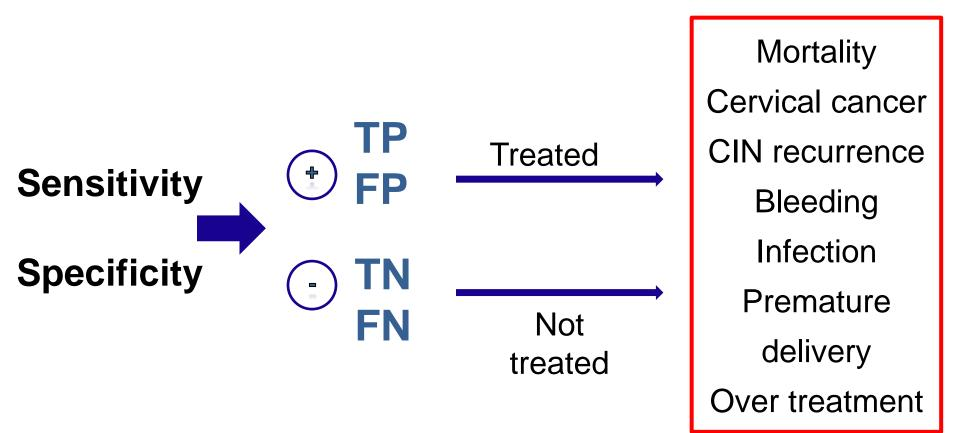
# Traditional evaluation of screening tests

- Conduct systematic reviews of cohort studies of screening tests
- Calculate pooled sensitivity and specificity
- Compare tests

HPV		VIA		
Pooled sensitivity	95% (95% CI: 84 to 98)	Pooled sensitivity	69% (95% CI: 54 to 81)	
Pooled specificity	84% (95% CI: 72 to 91)	Pooled specificity	87% (95% CI: 79 to 92)	



# What are the downstream consequences of screening?





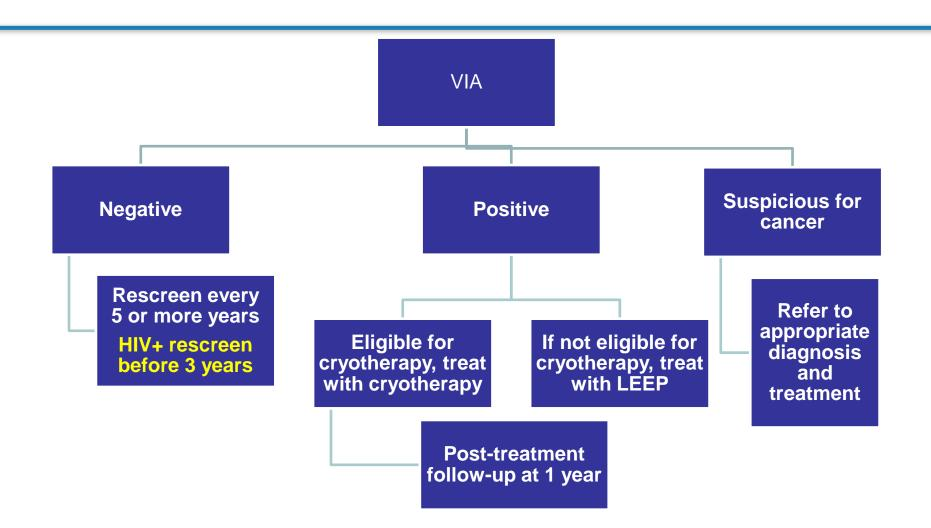
# Pooled sensitivity and specificity of HPV and VIA - 2013

- Conduct systematic reviews of cohort studies of screening tests
- Calculate pooled sensitivity and specificity
- Compare tests

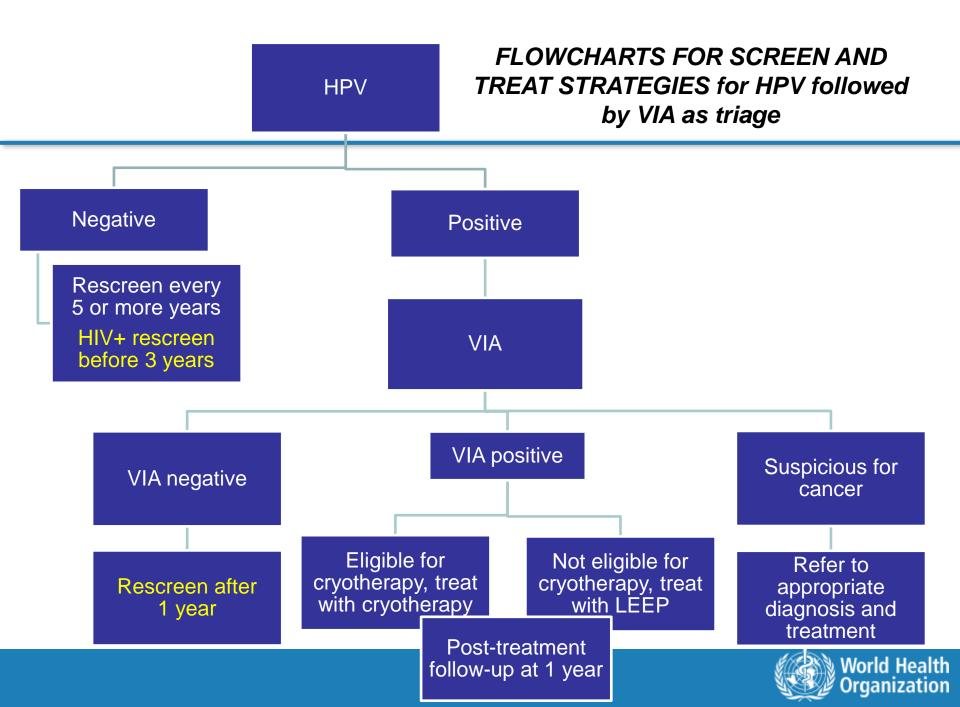
HPV		VIA		
Pooled sensitivity	95% (95% CI: 84 to 98)	Pooled sensitivity	69% (95% CI: 54 to 81)	
Pooled specificity	84% (95% CI: 72 to 91)	Pooled specificity	87% (95% CI: 79 to 92)	



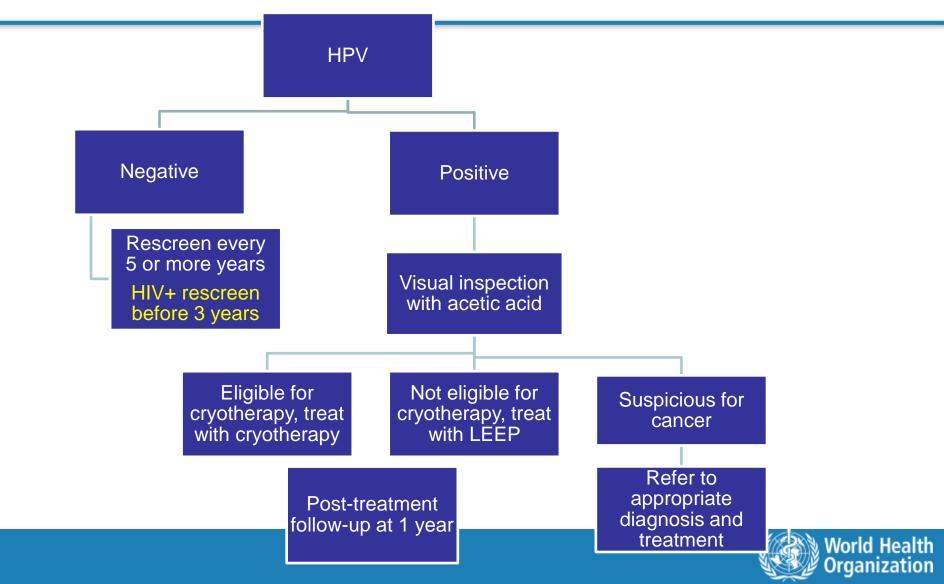
#### FLOWCHARTS FOR SCREEN AND TREAT STRATEGIES WITH VIA



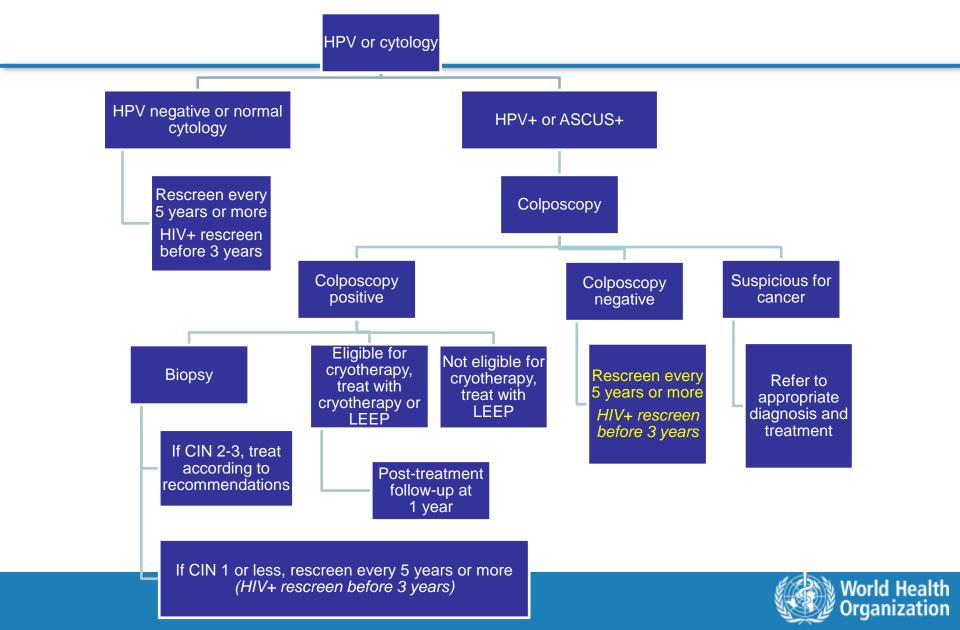




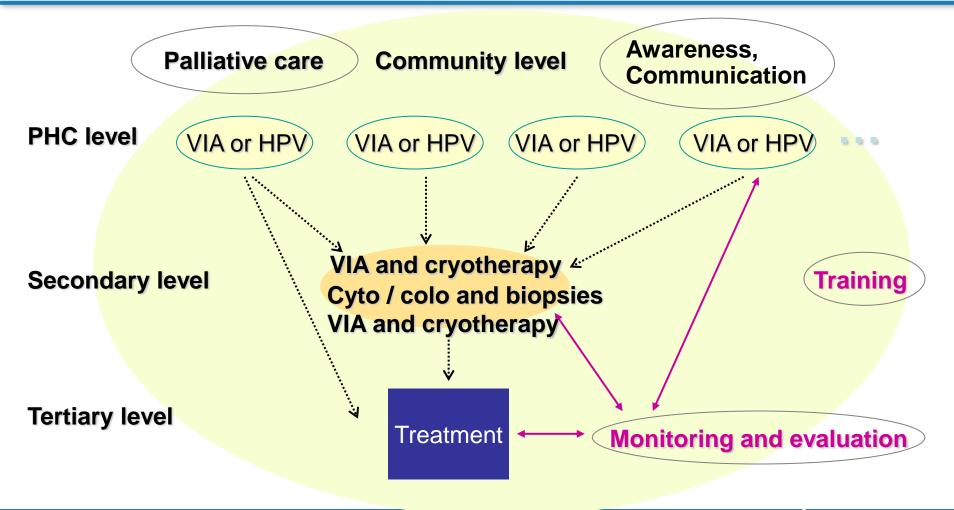
#### FLOWCHARTS FOR SCREEN AND TREAT STRATEGIES WITH HPV alone – VIA used to determine eligibility for cryotherapy



#### FLOWCHARTS FOR SCREEN AND TREAT STRATEGIES WITH HPV or cytology followed by colposcopy with or without biopsy



## Strengthening Cervical Cancer Prevention Programme – Operational framework





# Choice of a test should be based on:

- Effectiveness of the <u>test</u> (sensitivity/specificity) in the target women.
- <u>Capacity to reach</u> (coverage) a significant proportion (at least 80%) of target women
  - Local infrastructure where the test will be used
- Cost



## What coverage requires

- Increase availability and access to quality services: tests should be easy to perform and acceptable at the level of the health system where they are intended to be used
- Treatment has to be available
- Information and knowledge about the existence of quality services to ensure women to go to services



## WHO standards for cervical cancer prevention and contro

### http://www.who.int/ reproductivehealth/en/

Pre-field testing version - February, 2005

#### Comprehensive Cervical Cancer Control

guide to essential practice



World Health Organization

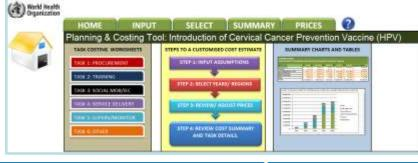
Compretered convict converting the converting the set of the converting the set of the converting the set of t

Prevention of cervical cancer through screening using visual inspection with acetic acid (VIA) and treatment with cryotherapy

A demonstration project in six African countries: Melawi, Madagascar, Nigeria, Uganda, the United Republic of Tanzania, and Zambia









0

WHO GUIDANCE NOT

WHO guidelines Use of cryotherap cervical intraepith

> WHO guidelines Use of cryotherapy for cervical intraepithelial neoplasia

WHO guidelines

Company and the state





Context		Recommendation		Strength
Use of	1a	The expert panel recommends cryotherapy over no treatment	⊕000	Strong
cryotherapy for prevention of CIN 1b.		In settings where LEEP is available and accessible, the expert panel suggests treatment with LEEP over cryotherapy	⊕⊕⊙⊙	Conditional
Lesion size	2.	Among women with CIN lesions covering more than 75% of the ectocervix, or with lesions extending beyond the cryo tip being used, the expert panel suggests performing or referring for excisional therapy	⊕⊕⊖⊖	Conditional
extending into the endocervical canal	3a.	In settings where LEEP is available and accessible, and women present with CIN lesions extending into the cervical canal, the expert panel suggests treatment with LEEP over cryotherapy	<del>@@</del> OO	Conditional
	3b.	In settings where excisional procedures (e.g. LEEP, laser or CKC) or referral to additional treatment are not available, the expert panel suggests that women with lesions extending into the endocervical canal be treated with cryotherapy	⊕000	Conditional
technique and procedure 5	4.	The expert panel suggests double freeze using a 3 minute freeze, 5 minute thaw, 3 minute freeze cycle over single-freeze cryotherapy	@@00	Conditional
	5.	The expert panel recommends cryotherapy using either carbon dioxide $(CO_2)$ or nitrous oxide $(N_2O)$ gas	⊕⊕⊖⊖	Strong
		In settings where both gases are available, the expert panel suggests cryotherapy with $\rm CO_2$ rather than with $\rm N_2O$	⊕000	Conditional
	6.	The expert panel recommends that the "cough technique" <i>should not be used</i> during cryotherapy	⊕000	Strong
	7.	The expert panel suggests that prophylactic antibiotics <i>should not be used</i> when providing cryotherapy	<b>⊕</b> 000	Conditional

Context	Context Recommendation		Quality of evidence	Strength
Providers 8.		The expert panel recommends that health-care workers (including non-physicians) trained in cryotherapy perform the procedure for women when it is indicated	⊕⊕⊖O	Strong
		The expert panel also suggests that trained nurses or trained midwives rather than physicians may perform cryotherapy	⊕000	Conditional
Use of cryotherapy	9a.	In pregnant women, the expert panel suggests deferring cryotherapy until after pregnancy	⊕000	Conditional
during pregnancy 9b.	In women whose pregnancy status is unknown (or there is no clinical evidence of pregnancy), the expert panel suggests using cryotherapy	⊕000	Conditional	
Retreatment of CIN lesions with	10a.	The expert panel recommends cryotherapy over no treatment for women who screen positive after prior cryotherapy treatment	⊕000	Strong
cryotherapy 10b.	In settings where LEEP is available and accessible, the expert panel suggests treatment with LEEP over cryotherapy for women who screen positive after prior cryotherapy treatment	⊕⊕⊖O	Conditional	



## Technical specifications for cryotherapy equipment

#### Technical specification for cyrotherapy equipment

This manual addresses key issues that will ensure the procurement and effective use of quality assured cryotherapy equipment to support the early management of precancerous cervical lesions as part of a comprehensive cervical cancer prevention programme.

#### Contents:

- Technical Basis Paper. Cryotherapy equipment for the treatment of pre-cancerous cervical lesions
- Generic Specification. Cryotherapy equipment for the treatment of pre-cancerous cervical lesions
- Advice and guidance, gas supplies for cryotherapy treatment of precancerous cervical lesions
- · Recommendations for handling gas cylinders
- Procurement guidance.

WHO technical specifications Cryosurgical equipment for the treatment of precancerous cervical lesions and prevention of cervical cancer



( Vestal Health Organization

WHO guidelines Use of cryotherapy for cervical intraepithelial neoplasia





## QA/QC for VIA-cryotherapy based programmes

#### Companion guides to (C4GEP)

Quality control and quality assurance for visual inspection with acetic acid (VIA) and for cryotherapy for cervical cancer prever and control

en la la como la babbalidad

Intended primarily for programme managers and other stakeholders working in pul health programmes for cervical cancer prevention and control.

#### Purpose

This guide focuses on quality control and quality assurance for VIA and cryotherapy, given that both have been extensively evaluated through cross-sectional studies, prospective randomized trials and demonstration programmes.

The recommendations provided in this document need to be adapted to national policies, health systems, needs, language and culture.



Monitoring national cervical cancer

control programmes:

prevention and

quality control and quality assurance for

programmes

2

(R) World Health Organization visual inspection with acetic acid (VIA)-based

## **Cervical cancer indicators**

#### **Performance indicators**

**Screening rate of the target population** (women aged 30–49 years): Percentage of women aged 30–49 years who have been screened for the first time with VIA in the previous 12-month period.

*Positivity rate*: Percentage of screened women aged 30–49 years with a positive VIA test result in the previous 12-month period.

*Treatment rate:* Percentage of VIA-positive women receiving treatment in the previous 12-month period.

#### **Result indicator**


**Coverage rate indicator:** Percentage of women aged 30–49 years who have been screened with VIA or another screening test at least once between the ages of 30 and 49 years.

Impact indicator Cervical cancer age-specific incidence.



## Purpose of the update

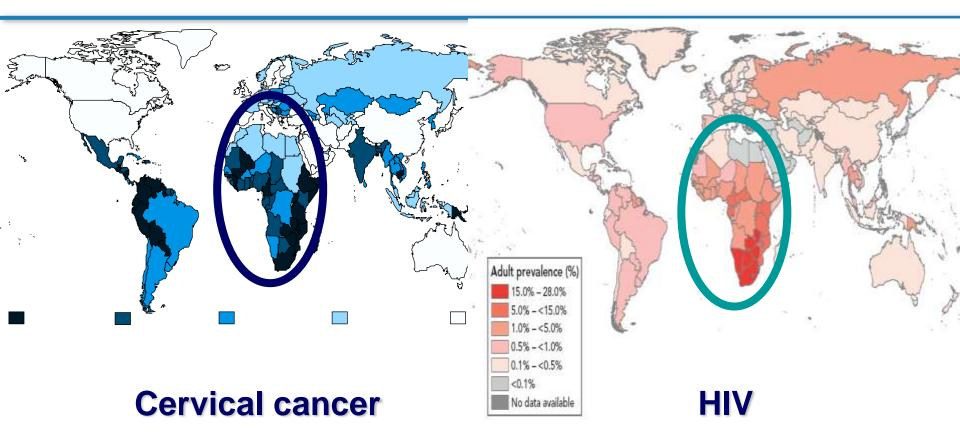
- Health education to be expanded
- HPV vaccines to be included
- New data on use of screening tests and algorithms
- New data on HIV and cervical cancer:
  - Natural history of HPV infection in HIV+ women
  - Age of first screening
  - Frequency of screening tests
  - Management of positive screening tests in HIV positive women (cryotherapy, LEEP) and follow-up, also safety issues
- HIV screening in women undergoing cervical cancer screening – how to incorporate?



Pre-field testing version - February, 200



# Why offer counselling and testing for HIV at cervical cancer screening?





# Objectives of a national programme

#### • General Objective:

Contribute to reducing the incidence of cervical cancer in the region X (or in the country Y)

= Reduce the incidence of cervical cancer by 50% within 20 years

#### • Specific objectives:

- Inform 90% of the target population in 5 years
- Detect 30% of women 35-50 years old the first year and 90% after 5 years
- Treat 100% of cases of precancerous lesions detected
- Treat 100% of cases of cervical cancer diagnosed



## Process measures

#### Monitor the level of coverage

#### Proportion of women screened

### Target population



Guinea



# Process measures

### Related interventions screening, diagnosis, treatment and follow-up

- Detection rate
- Proportion of women with positive test eligible for cryo
- The proportion of women with positive screening tests / cryo / referral visit for further investigation



Tanzania



Madagascar



## Process measures

#### Information about the performance and the quality

- Proportion of women with inadequate/inconclusive tests
- Proportion of women with inadequate/ inconclusive screening tests receiving repeat tests
- Time taken to deliver the screening test results, diagnosis and/or treatment
- Proportion of women with absence of treatment management



## Impact measure

#### Cancer registry



# Information system: Recommendations

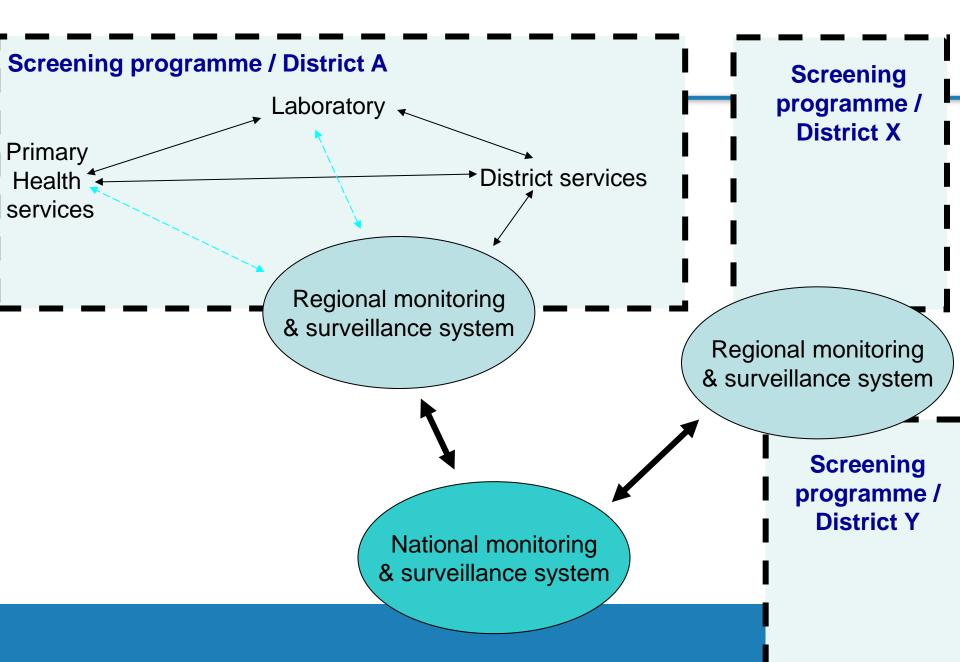
- for positive cases: keep full data
- for negative cases: count only the cases

Advantages:

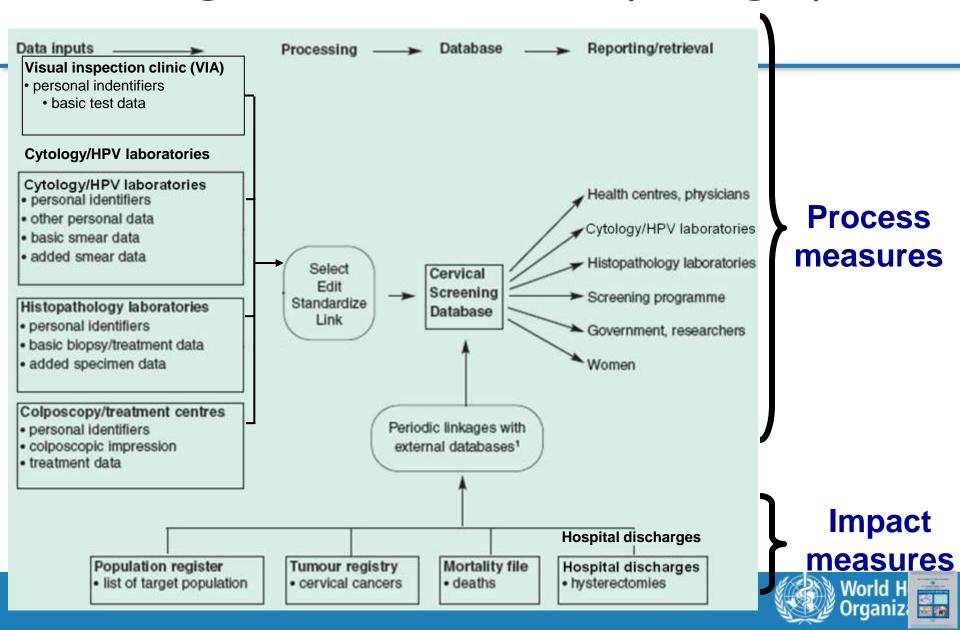
System not overloaded
Data quantity highly reduced
Simple programme monitoring



# Cervical cancer data linkage



# Model for a comprehensive cervical screening information and reporting system



# New stakeholders and partners for cervical cancer prevention and control

- Ministry of health: Immunization, sexual and reproductive health, adolescent health, cancer control, and HIV prevention partners,
- Ministry of education: school health,
- Women's groups
- Community based group to reach girl out of school

#### Interdisciplinary coordination needed





- Human resources
  - Shortage of trained health workers for vaccinating, screening, treating
- Organization
  - Need coordination between partners who are not used to working together: immunization, sexual and reproductive health, cancer control, child and adolescent health, school health, health systems strengthening
- Identifying best affordable programmatic practices for a given country
  - Vaccine delivery
  - Screening-treatment algorithms
  - Cancer treatment center
- Establishing monitoring and evaluation
- Financial resources
  - High costs of new technologies
  - New costs for new delivery systems
  - Economic downturn so government and donor resources limited



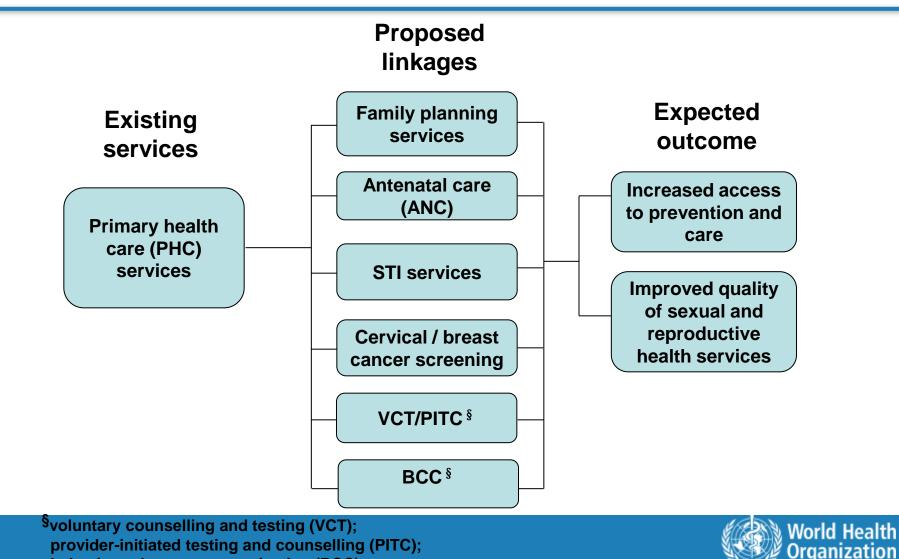
# Gaps in sexual and reproductive health

- High unmet need for family planning: estimated 215 million women
- Uneven and slow progress on maternal mortality: 2.3% annual reduction (5.5% for MDG)
- High rates of unsafe abortion: 47,000 deaths annually
- High rates of teenage pregnancy and unsafe sex
- High rates of sexually transmitted infection: 448 million cases
- Gender inequality and human rights issues
- +/- 500,000 new cases of cervical cancer with 275,000 deaths





#### Example of programmatic linkages: sexual and reproductive health and HIV services



behaviour change communication (BCC):

# Challenges



Overcoming the transfer and application of knowledge gap



To take evidence into practice



# Acknowledgments

#### http://www.who.int/reproductivehealth/topics/cancers/index.html

